Job Name/Location: Tag No.: For: File Resubmit Date: **Approval** Other. PO No.: GC: Architect:

Mech: Engr: Rep: (Project Manager)

KSSLA361A

R32 Single Zone LGRED™ Multi-Position Air Handling Unit Outdoor Unit (ODU) - KUSXA361A, Indoor Unit (IDU) - KNSLA361A

Performance:

Cooling:

Cooling Capacity (Min~Rated~Max, Btu/h)	14,000 ~ 33,000 ~ 44,000
SEER2	18.20
EER2	13.00

SEER - Seasonal Energy Efficiency Ratio EER - Energy Efficiency Ratio

Heating:

Heating Capacity (Min~Rated~Max, Btu/h)	16,000 ~ 40,000 ~ 43,000
HSPF2	9.60
Max. Heating @ Indoor 70°F DB (Btu/h)	
Outdoor 17°F WB	39,000
Outdoor 5°F WB	33,000
Outdoor -4°F WB	31,000
Outdoor -13°F WB	29,000

HSPF - Heating Seasonal Performance Factor Cooling Nominal Test Conditions Indoor: 80°F DB / 67°F WB Outdoor: 95°F DB / 75°F WB

Heating Nominal Test Conditions: Indoor: 70°F DB / 60°F WB Outdoor: 47°F DB / 43°F WB

Electrical:

Power Supply (V¹/Hz/Ø)	208-230/60/1
MOP (A)	35
MCA (A)	32
Cooling / Heating Rated Amps (A)	11.1 / 13.5
Compressor (A)	22
Fan Motor (IDU + ODU) (A)	3.4 + (1.6 x 2)
Cooling Power Input (Min~Rated~Max, kW)	0.81 ~ 2.54 ~ 4.78
Heating Power Input (Min~Rated~Max, kW)	0.96 ~ 3.09 ~ 4.10
Locked Rotor Amps (A)	22

MOP - Maximum Overcurrent Protection MCA - Minimum Circuit Ampacity

Piping:

Installed Liquid Pipe (in., O.D.)	3/8
Installed Vapor Pipe (in., O.D.)	5/8
IDU Liquid Connection (in., O.D.)	3/8
IDU Vapor Connection (in., O.D.)	5/8
Additional Refrigerant (oz./ft.)	0.43
Min. / Max. Pipe Length (ft.) ²	16.4 / 246
Piping Length (no add'l refrig., ft.)	24.6
Max. Elevation (ft.)	98.4

Controls Features:

- Inverter (Variable Speed R32 Leak Detection Compressor) Sensor
- Hot Start Child Lock · Self Diagnosis Auto Operation
- Soft Dry Operation Auto Restart Auto Changeover Sleep Mode
- · Timer (on/off/weekly)
 - Two Thermistor Control
 - Optional Wi-Fi Control
- ESP Control

Standard Features:

- Access Panel for Field Supplied Air Filter 20 x 20 x 1 ODU Base Pan Heater
- ☐ Auxillary Heater Kit PRARH1

Optional Accessories:

☐ Downflow Conversion Kit - PNDFA0 □ Wi-Fi Module - PWFMDD200 ☐ Electric Heat Kits - ANEHxx3Cx3 $\hfill\Box$ Single Port Shutoff Valve - PRHPZ010A

Controller Options:

- ☐ Wireless Remote Controller⁴ ☐ MultiSITE™ CRC Controllers
- □ Dry Contacts ☐ AC Smart 5 Central Controller □ LonWorks® Gateway
- ☐ Simple Remote Controller
- ☐ Standard III Remote Controllers
- ☐ MultiSITE Comm. Mgr.
- ☐ Remote Temperature Button Sensor
- □ ACP 5 BACnet™ Gateway

For a complete list of available accessories, contact your LG representative.

For continual product development, LG reserves the right to change specifications without notice.

SB_SZ_N

© LG Electronics U.S.A., Inc., Englewood Cliffs, NJ. All rights reserved. "LG Life's Good" is a registered trademark of LG Corp. /www.lghvac.com







Operating Range:

Outdoor Unit:

Cooling (°F DB)	5~118
Heating (°F WB)	-13~ +64

Indoor Unit:

macor ome.		
	Cooling (°F WB)	57 ~ 77
	Heating (°F DB)	59 ~ 81

System Data:

R32
EEV
106
52 / 54
40 / 37 / 35
190.2 / 214.3
146 / 160
GoldFin™

Fan:

ODU Type	Propeller
IDU Type	Sirocco
Fan Speeds (Fan/Cool/Heat)	3/3/3
Fan Quantity (ODU + IDU)	2 + 1
Motor/Drive	Brushless Digitally Controlled/Direct
Maximum ODU Air Volume (CFM)	1,942 x 2
IDU Air Flow (CFM Max. H/M/L)	1,050 / 980 / 900
Default ESP (in wg)	0.4
Minimum ESP/Fan Setting Value ⁶	0.1 / 54
Maximum ESP/Fan Setting Value ⁶	1.0 / 112
Dehumidification (pts./hr.)	6.9

Notes:

- Acceptable operating voltage: 187V-253V.
- 2. Piping lengths are equivalent
- 3. Refer to the Engineering Manual for available auxiliary heater capacities.
- 4. Requires an LG wall controller because Multi-Position AHU do not have an infrared receiver.
- 5. Sound Pressure levels are tested in an anechoic chamber under ISO Standard 3745.
- 6. Maximum static pressure may result in reduced airflow (CFM).
 7. All power supply wiring to the outdoor unit is field supplied, solid or stranded. The power wiring and the communication wiring from the outdoor unit to the indoor unit is field supplied and must be stranded, shielded or unshielded (if shielded, it must be grounded to the chassis of the outdoor unit only). All wiring must comply with applicable local and national codes.
- a. Power Supply Wiring to ODU: (No. x AWG): 3 x 12 for 12k, 18k, and 24k; 3 x 10 for 30k, 36k, 42k, and 48k.
- b. Power Wiring and Communication Wiring from Outdoor Unit to Indoor Unit: (No. x AWG) 3 x 14 / 2 x 18. 8. See Engineering Manual for sensible and latent capacities.
- 9. Power wiring cable size must comply with the applicable local and national code
- 10. The indoor unit comes with a dry helium charge
- 11. This data is rated 0 ft. above sea level, with 24.6 ft. of refrigerant line and a 0 ft. level difference between outdoor and indoor units
- 12. Must follow installation instructions in the applicable LG installation manual
- 13. If the optional low ambient wind baffle is used, one wind baffle is required for each ODU fan. BACnet™ is a registered trademark of ASHRAE. LonWorks® is a trademark of Echelon Corporation.





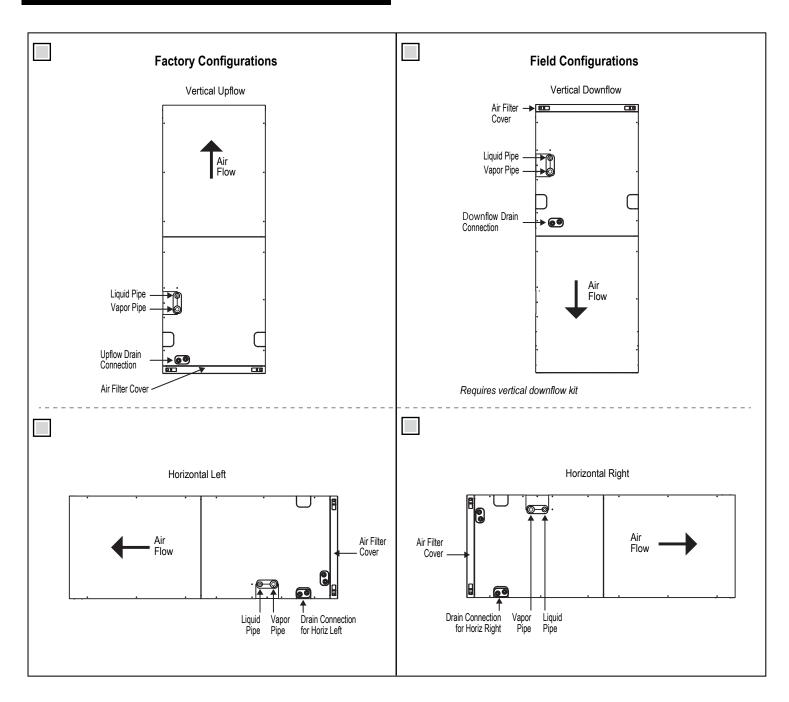


Proper sizing and installation of equipment is critical to achieve optimal performance. Split system air conditioners and heat pumps (excluding ductless systems) must be matched with appropriate coil components to meet ENERGY STAR® criteria. Ask your contractor for details or visit www.energystar.gov. (ENERGY STAR and the ENERGY STAR mark are registered trademarks owned by the U.S. Environmental Protection Agency.)

KSSLA361A


R32 Single Zone LGRED™ Multi-Position Air Handling U Outdoor Unit (ODU) - KUSXA361A, Indoor Unit (IDU) - KNSLA361A

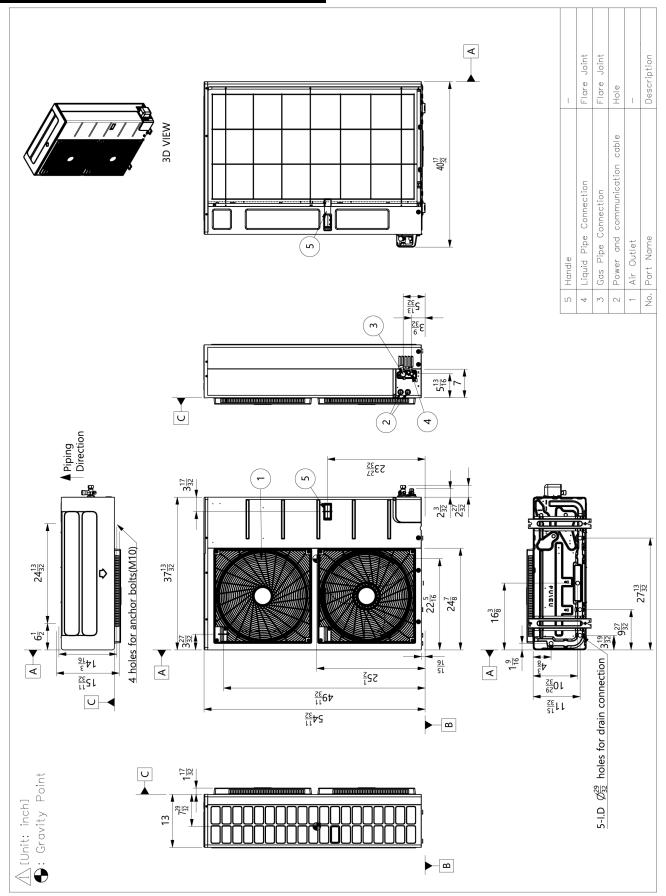




KSSLA361A

R32 Single Zone LGRED™ Multi-Position Air Handling Uloutdoor Unit (ODU) - KUSXA361A, Indoor Unit (IDU) - KNSLA361A





KSSLA361A

R32 Single Zone LGRED™ Multi-Position Air Handling U Outdoor Unit (ODU) - KUSXA361A, Indoor Unit (IDU) - KNSLA361A





PO No.:

