Your Peace of Mind is Our Top Priority®

Product information presented here reflects conditions at time of publication. Consult factory regarding discrepancies or inconsistencies.

PUMP COMPANY

🕑 🖊 🛛 ELLER

Zoeller Family of Water Solutions

MAIL TO: P.O. BOX 16347 • Louisville, KY 40256-0347 SHIP TO: 3649 Cane Run Road • Louisville, KY 40211-1961 (502) 778-2731 • 1 (800) 928-PUMP • FAX (502) 774-3624 SECTION: 2.60.090 FM2193 0614 Supersedes 0513



visit our web site: www.zoeller.com

THE ZOELLER® Guard SYSTEM

APPLICATIONS:

Designed to help protect the environment and equipment from the dispersion of oils and/or hydrocarbons.

- Elevator Sumps
- Transformer Vaults
- Manufacturing Facilities

SYSTEMS:

- Operation of the Zoeller[®] Oil Guard[®] System has been independently verified by OnSpeX, div. of CSA, when
 installed in accordance with our instructions.
- Choose from four model pumps. Includes pump, Oil Smart[®] switch and alarm (optional control panel).
- Control systems are ASME A17.1 compliant.

Oil Smart® SWITCH AND ALARM PANEL FEATURES:

- NEMA-4X alarm panel enclosure
- · Audible, light alarms and dry contacts
- Preset "on" and "off" points differentiate oil and water and alerts maintenance personnel of high water or oil detected conditions
- · 20 ft. piggyback electrical supply cord
- 20 amp internal relay
- Alarm test and silence switches
- 304 stainless steel probes
- · UL508 approved switch

PUMP FEATURES:

- · Pumps are durable cast iron construction with powder coated epoxy finish and all stainless steel fittings. See back page for a list of pump catalog sheets
- Tested to UL Standard UL778 and Certified to CSA Standard CSA 22.2 No. 108

SIMPLEX PANEL FEATURES:

- Oil Smart[®] liquid alarm switch
- Oil Smart[®] pump switch (10-2282)
- 115 volts, single phase
- NEMA 4X watertight enclosure with lockable latch
- 30 amp motor start relay
- Pump HOA switch
- Top-mounted red alarm beacon light
- 81 84 decibel rated alarm horn
- Horn silence and alarm test switches
- Alarm automatically resets
- Dry auxiliary alarm contacts
- Separate circuit protection for alarm
- Circuit breaker protection
- Pump "Run" indicator light



Model 10-2149



DUPLEX ALTERNATING PANEL FEATURES:

- Oil Smart[®] liquid alarm switch
- Oil Smart[®] pump switch (10-2283)
- Oil Smart[®] high water alarm switch for high demand two pump operation
- 115 volts, single phase
- NEMA 4X watertight enclosure with lockable latch
- Two 30 amp motor start relays
- Pump HOA switches
- · Top mounted red alarm beacon light
- 81 84 decibel rated alarm horn
- · Horn silence and alarm test switches
- Alarm automatically resets
- Dry auxiliary alarm contacts
- Separate circuit protection for alarm
 - Pump "Run" indicator light



Model 940-0011

not be exactly as

shown

shown. Product may

Model 10-2150



erts maintenance

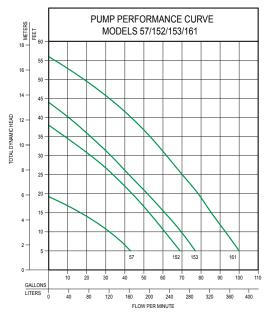
POWDER

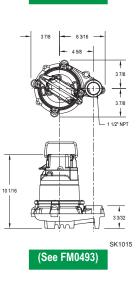
COATED

OUGH

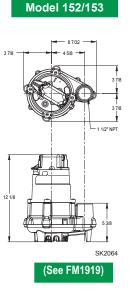
TOTAL DYNAMIC HEAD/FLOW PER MINUTE EFFLUENT AND DEWATERING

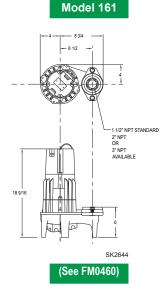
MODEL		57		152		153		161		
Feet	Meters	Gal.	Liters	Gal.	Liters	Gal.	Liters	Gal.	Liters	
5	1.5	43	163	69	261	77	291	100	379	
10	3.0	34	129	61	231	70	265	93	352	
15	4.6	19	72	53	201	61	231	85	322	
20	6.1			44	167	52	197	79	299	
25	7.6			34	129	42	159	70	265	
30	9.1			23	87	33	125	62	235	
35	10.7					22	83	54	204	
40	12.2					11	42	45	170	
50	15.2							20	76	
Shut-off Head:		19.25 ft	(5.9 m)	38 ft (1	l1.6 m)	44 ft (13.4 m)		56 ft (17 m)		018





Model 57





COMPONENTS:

Part Number	Description		Oil Smart® Pump Switch	Oil Smart® High Liquid Alarm Switch	Oil Smart [®] High Liquid Switch	
10-1526	Oil Smart [®] Alarm Panel	1		✓		
10-1528	Oil Smart [®] Pump Switch		 Image: A set of the set of the			
10-1727	Oil Smart [®] Pump Switch w/o Plug		 Image: A second s			
10-2149	Oil Smart [®] Simplex Panel	 ✓ 	 Image: A second s	 Image: A second s		
10-2150	Oil Smart [®] Duplex Panel	1	 Image: A second s	 Image: A second s	1	
10-2516	Oil Smart [®] Simplex Panel w/ Mtr. Cont.	1	1	*		

These systems are not designed for Explosion Proof Environments. Please consult factory for special options and requirements.

All installation of controls, protection devices and wiring should be done by a qualified licensed electrician. All electrical and safety codes should be followed including the most recent National Electrical Code (NEC) and the Occupational Safety and Health Act (OSHA).

 $\sqrt{}$ INCLUDED * VARIABLE LEVEL FLOAT SWITCH

CHOOSE A PREPACKAGED SYSTEM:

Part Number	Description	Alarm Panel	Oil Smart [®] Pump Switch	Nonauto Pump	Pump Part Number	Voltage	HP	Amps	Elevator System
940-0005	Oil Guard [®] Pump Switch and Panel	10-1526	10-1528	N57	57-0002	115	3/10	9.7	
940-0006	Oil Guard [®] Pump Switch and Panel	10-1526	10-1528	N152	152-0002	115	4/10	8.5	
940-0007	Oil Guard [®] Pump Switch and Panel	10-1526	10-1528	N153	153-0002	115	1/2	10.5	
940-0008	Oil Guard [®] Pump Switch and Panel	10-1526	10-1528	N161	161-0002	115	1/2	15.0	
940-0011	Oil Guard [®] Pump Switch and Panel	10-1526	10-1528	*N57	57-0070	115	3/10	9.7	✓**
940-0012	Oil Guard [®] Pump Switch and Panel	10-1526	10-1528	*N152	*152-0028	115	4/10	8.5	1
940-0013	Oil Guard [®] Pump Switch and Panel	10-1526	10-1528	*N153	*153-0027	115	1/2	10.5	1
940-0014	Oil Guard [®] Pump Switch and Panel	10-1526	10-1528	*N161	*161-0090	115	1/2	15.0	1

* 6' SO JACKETED CORD FOR OIL-RESISTANCE

NOTE: BUILD YOUR OWN SYSTEM. CONTACT FACTORY FOR SPECIFICATIONS. ** DOES NOT MEET ELEVATOR CODE FOR ELEVATORS WITH FIREFIGHTER EMERGENCY OPERATION. DOES NOT PROVIDE 50 GPM.

© Copyright 2014 Zoeller® Co. All rights reserved.