## **VURSA kd SERIES SHOWER STALL**

SH3P-6032R-LS ABF / BP2-60 shown



MULTI-PIECE MODEL



Rough-In Dimensions	60" wide x 33-1/4" deep x 76-3/4" high (w/ 4-inch dam)
Finished Dimensions	60" wide x 32" deep x 75-1/2" high (w/ 4-inch dam)
Unit Features	<ul> <li>Three - Piece Fiberglass Composite Construction</li> <li>Sanitary Grade Polyester Gelcoat Surface</li> <li>Front-Side Installation With Minimal Sealant Requirements</li> <li>3-3/8" Dia. End Drain</li> <li>Anti-Drip Front Dam Ledge</li> <li>Corner Accessory Ledge</li> <li>Generous, Multi-Level Back Wall Shelving</li> </ul>
Home Innovation	Single, Ergonomic Right or Left Hand Seat

Textured Floor Pattern

Home Innovation LAB CERTIFIED TM

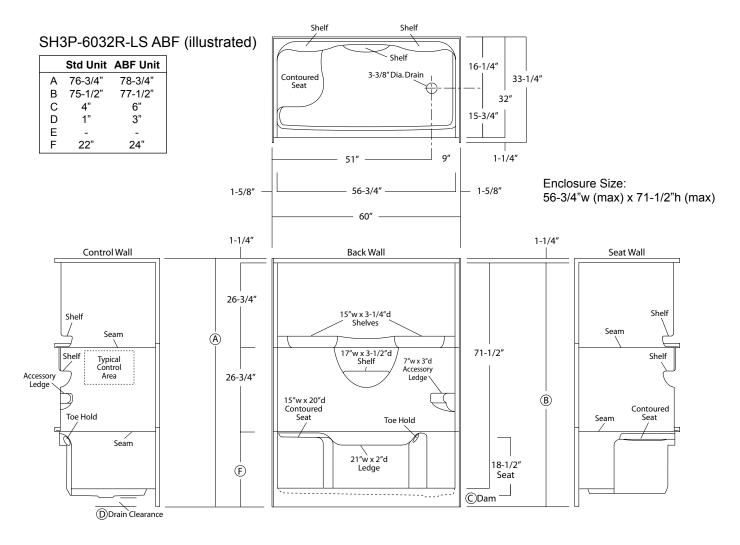
Ergonomic Corner Foot Rest For Shaving

Wall Design Accommodates Grab Bar Applications

- 1/2-inch Balsa Wood Core Floor Structure
- **Special Notes**
- Optional ABF Model (provides 3-inches of drain clearance)
- 'QwikClic' Technology (Patents Pending)
- Factory Applied Reinforcement Packages Available (see following pages)
- Factory Applied Bar Packages Available (see following pages)

Order No.:SH3P-6032R-LS (RH drain-LH seat / 4" dam) SH3P-6032L-RS (LH drain-RH seat / 4" dam) Order No.:SH3P-6032R-LS ABF (RH drain-LH seat / 6" dam) SH3P-6032L-RS ABF (LH drain-RH seat / 6" dam)

60" x 32", 3-piece gelcoated fiberglass shower with 'QuikClic', front side installation, 4" low profile dam (1" drain clearance) multi-level back wall shelves, corner accessory ledge, integrated toe hold/shaving rest, molded end seat, and drain on end indicated.



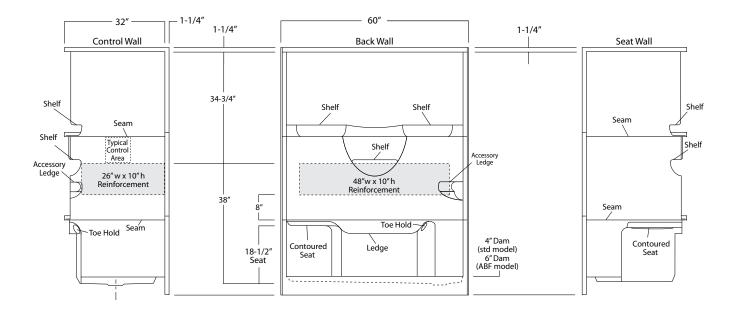


## Package Order No.: FH (Fair Housing wall reinforcement)



Package Includes: Factory applied, HUD-FHA compliant (Fair Housing), structurally reinforced wall areas (as shown) for independent field application of bars.

NOTE: Factory installed stainless steel shower curtain rod available.

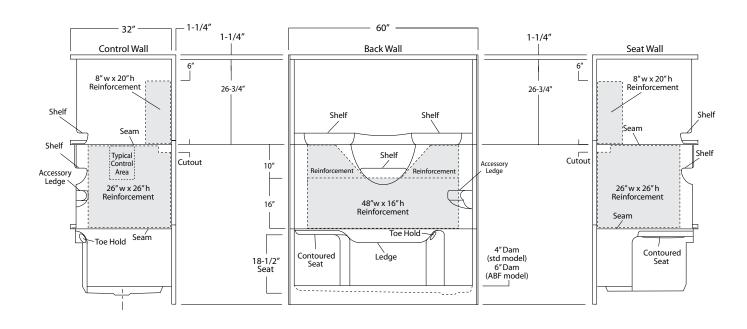


## Package Order No.: 3SM (3-side, mid-level wall reinforcement)



Package Includes: Factory applied, 3-side, mid-level, structurally reinforced wall areas (as shown), exceeding 'Fair Housing' (HUD/FHA) requirements, for independent field application of bars.

NOTE: Factory installed stainless steel shower curtain rod and bar packages available using 3SM reinforcement.





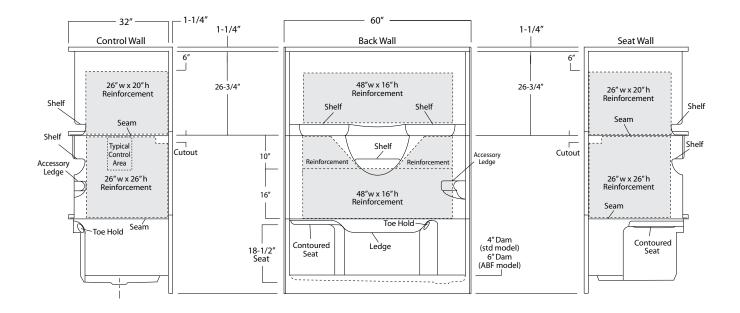
Package Order No.: 3SF (3-side, full-wall reinforcement)



ActivLife

Package Includes: Factory applied, 3-side, full-wrap, structurally reinforced wall areas (as shown), exceeding 'Fair Housing' (HUD/FHA) requirements, for independent field application of bars.

NOTE: Factory installed stainless steel shower curtain rod and bar packages available using 3SF reinforcement.



Package Order No.: BP1-60 (2-bar only package)

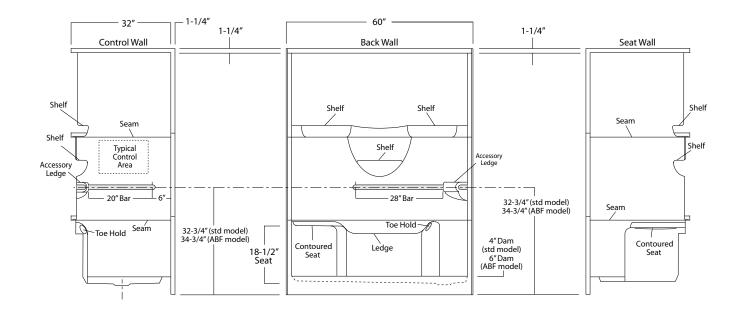
Upgrade Package No.: BP1-60 WHT (1-1/4" dia., white powder coat, 2-bar only package)

BP1-60 OFW (1-1/4" dia., off-white powder coat, 2-bar only package)

BP1-60 SNK (1-1/4" dia., satin nickel, 2-bar only package)

Package Includes: Factory installed, 1-1/2" dia. stainless steel, 2-bar package with basic reinforcement for components (as shown). NOTE: Enhanced reinforcement available, see 3SM & 3SF packages.

NOTE: Factory installed stainless steel shower curtain rod available.





Package Order No.: BP2-60 (3-bar only package)

Upgrade Package No.: BP2-60 WHT (1-1/4" dia., white powder coat, 3-bar only package)

BP2-60 OFW (1-1/4" dia., off-white powder coat, 3-bar only package)

BP2-60 SNK (1-1/4" dia., satin nickel, 3-bar only package)

Package Includes: Factory installed, 1-1/2" dia. stainless steel, 3-bar package with basic reinforcement for components (as shown).

NOTE: Enhanced reinforcement available, see 3SM & 3SF packages. NOTE: Factory installed stainless steel shower curtain rod available.

