

Escale®

Freestanding Bath K-14037



Features

- Generous 6-foot length provides an incredibly spacious bathing area
- Sloped lumbar support offers extra comfort while bathing.
- Center drain.
- Coordinates with other products in the Escale collection.

Material

Acrylic

Installation

Freestanding

Required Products/Accessories

K-7219 Bath Drain

Recommended Products/Accessories

K-922 Wall- Or -Ceiling-Mount Bath Filler K-923 Wall- Or -Ceiling-Mount Bath Filler K-1601 Bath/Whirlpool Footstop K-1676 Bath/Pillow K-24916 Wireless Music Kit



Codes/Standards

CSA B45.5/IAPMO Z124 ASTM E162 ASTM E662 Greenguard UL 2818 - Gold

KOHLER® Plastic Baths and Receptors Lifetime Limited Warranty

See website for detailed warranty information.

Available Colors/Finishes

Color tiles intended for reference only.

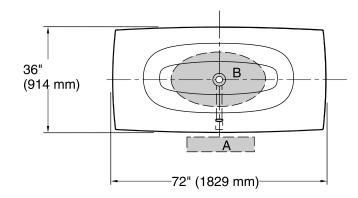
Color	Code	Description
	0	White
	96	Biscuit
	47	Almond

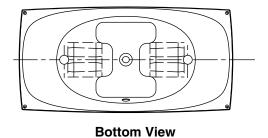


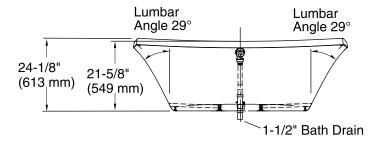


Escale® Freestanding Bath K-14037

No change in measurements if connected with drain illustrated. (K-7219)









Technical Information

All product dimensions are nominal. Installation: Freestanding

Drain location: Center

Basin area, bottom: 46-3/4" x 21-5/8" (1187 mm x 549 mm)
Basin area, top: 69-15/16" x 34-3/8" (1776 mm x 873 mm)

 Weight:
 100 lbs (45.4 kg)

 Minimum floor load:
 43 lbs/ft² (209.9 kg/m²)

 Water depth:
 16-1/2" (419 mm)

 Water capacity:
 71 gal (268.8 L)

Template: Footprint, 1055345-7, required, included

Notes

Measure your actual product for rough-in details. Install this product according to the installation instructions.

The hot water supply should be 70% of the capacity of the bath or greater. Installations will vary.

