









A TRUSTED BRAND WITH A STRONG COMMERCIAL LEGACY

Since 1919, FIAT Products have been making their way into hotels, schools, offices, hospitals, and homes. As a leader in commercial, institutional, and residential markets, FIAT's decades of experience in the design, development, and manufacturing of plumbing products has led to an impressive array of durable high-quality products from terrazzo shower floors to mop service basins and laundry tubs.

THE FIAT ADVANTAGE

The **most specified** brand in the industry

Made from **high quality** raw materials

Leader in quality, durability, and safety

Shower floors, mop service basins, and laundry tubs are made in the USA

Reliable and dependable customer and technical service teams

MATERIAL DESCRIPTIONS

TERRAZZO

There is not a finer and more durable material for mop basins and shower floors than precast terrazzo. FIAT's mop service basins, composed of black and white marble chips cast in grey Portland cement, and shower bases, composed of black and white marble chips cast in white Portland cement, have a minimum compression strength of 3,000 psi. They are also easy to maintain and install.

Used in FIAT Mop Service Basins and Shower Floors

MOLDED-STONE® OR SHEET MOLDING COMPOUND (SMC)

Molded-Stone or SMC contains a calcium based material that while being low cost, provides weight, strength, and fire retarding properties. The SMC process permits the use of longer glass fibers, which are placed in a multiple overlap of individual strands to permit total impregnation and wetting-out of the fibers without any fiber degradation that can diminish the strength imparting properties. The more thorough bond of the glass fibers reduces the amount of fibers necessary for maximum strength resulting in both lower weight and a denser, smoother, void-free product.

Used in FIAT Mop Service Basins, Shower Floors and Laundry Tubs

GELCOAT

Gelcoat material is made entirely out of fiberglass with a gelcoat surface finish. This gelcoat is a polyester resin on the surface of the fiberglass material. This type of material is affordable and can be repaired easily.


Used in FIAT Shower Floors

POLYETHYLENE

Polyethylene is the most common and popular plastic used in daily life. This very versatile material is used in products from water bottles to laundry tubs. FIAT polyethylene laundry tubs are made from high density polyethylene material that is light weight and durable.

Used in FIAT Laundry Tubs





FIAT mop service basins set the industry standard for quality, durability, and reliability. With our line of terrazzo and Molded-Stone materials, and a comprehensive line of accessories, FIAT provides a complete package that is designed, engineered and backed by FIAT's commitment to be the best in mop service basins.



TERRAZZO MOP SERVICE BASINS

STOCKTON

Square or rectangular mop service basin with 12" (305 mm) deep curbs. Continuous stainless steel caps on all curbs. Includes integral stainless steel drain assembly and strainer plate. Available in various colors.



TSB100 24" x 24" (610 mm x 610 mm) TSB300 32" x 32" (813 mm x 813 mm) **TSB500** 36" x 36" (914 mm x 914 mm) TSB700 36" x 24" (914 mm x 610 mm)

Custom Order: TSBSPEC*

Square or rectangular mop service basin with 12" (305 mm) deep, plain curbs. Includes integral stainless steel drain assembly and strainer plate. Available in various colors.



TSB200 24" x 24" (610 mm x 610 mm) TSB400 32" x 32" (813 mm x 813 mm) TSB600 36" x 36" (914 mm x 914 mm) **TSB800** 36" x 24" (914 mm x 610 mm) Custom Order: TSBSPEC*

Square or rectangular mop service basin with 10" (254 mm) deep, plain curbs. Includes integral stainless steel drain assembly and strainer plate. Available in various colors.



TTB2424 24" x 24" (610 mm x 610 mm) TTB3624 36" x 24" (914 mm x 610 mm)

Custom Order: TTBSPEC*

COLORS



501 Grey Cement with White Chips (standard color)



081 White Cement with Black and White Chips (custom order color)



100 White Cement with White Chips (custom order color)

See color options on page 20.

Stainless steel tile flanges available as a custom order.

* Custom orders cannot be cancelled and are non-refundable.

For a complete list of FIAT accessories, please visit our website at www.FIATPRODUCTS.com or call 1-800-442-1902.

U.S.A.

STOCKTON

Square or rectangular mop service basin with 12" (305 mm) deep curbs. Drop front threshold 6" (152 mm) with continuous stainless steel caps on all curbs. Includes integral stainless steel drain assembly and strainer plate. Available in various colors.



TSB3000 24" x 24" (610 mm x 610 mm) TSB3001 32" x 32" (813 mm x 813 mm) TSB3002 36" x 36" (914 mm x 914 mm) TSB3003 36" x 24" (914 mm x 610 mm)

Custom Order: TSBSPEC*

Square or rectangular mop service basin with 12" (305 mm) deep curbs. Drop front threshold 6" (152 mm) with stainless steel cap on drop front curb only. Includes integral stainless steel drain assembly and strainer plate. Available in various colors.



24" x 24" (610 mm x 610 mm) TSB3011 32" x 32" (813 mm x 813 mm) TSB3012 36" x 36" (914 mm x 914 mm) TSB3013 36" x 24" (914 mm x 610 mm) Custom Order: TSBSPEC*

BERKELEY™

Square or rectangular mop service basin with 6" (152 mm) deep, plain curbs, Includes integral stainless steel drain assembly and strainer plate. Available in various colors.



SB2424 24" x 24" (610 mm x 610 mm) SB3030 30" x 30" (762 mm x 762 mm) SB3232 32" x 32" (813 mm x 813 mm) SB3636 36" x 36" (914 mm x 914 mm) SB3624

36" x 24" (914 mm x 610 mm)

Custom Order: SBSPEC*

MOP SERVICE BASINS

TERRAZZO MOP SERVICE BASINS

STOCKTON™

Neo-corner mop service basin with 12" (305 mm) deep curbs. Continuous stainless steel caps on all curbs. Includes integral stainless steel drain assembly and strainer plate. Available in various colors.



TSB6010 24" x 24" (610 mm x 610 mm) TSB6011 32" x 32" (813 mm x 813 mm) TSB6012 36" x 36" (914 mm x 914 mm)

Custom Order: TSBSPEC*

BERKELEY

Neo-corner mop service basin with 6" (152 mm) deep, plain curbs. Includes integral stainless steel drain assembly and strainer plate. Available in various colors.



SBC3636 36" x 36" (914 mm x 914 mm)

Neo-corner mop service basin with 12" (305 mm) deep, plain curbs. Includes integral stainless steel drain assembly and strainer plate. Available in various colors.

curb only. Includes integral stainless steel drain assembly and



TSB6000 24" x 24" (610 mm x 610 mm) TSB6001 32" x 32" (813 mm x 813 mm) TSB6002 36" x 36" (914 mm x 914 mm) Custom Order: TSBSPEC*

Neo-corner mop service basin. 12" (305 mm) deep curbs with 6" (152 mm) drop front curb. Stainless steel cap on drop front



TSBC1610 24" x 24" (610 mm x 610 mm) TSBC1611 32" x 32" (813 mm x 813 mm) TSBC1612 36" x 36" (914 mm x 914 mm) Custom Order: TSBSPEC*

STOCKTON

Neo-corner mop service basin with plain curbs. 12" (305 mm) deep curb with 6" (152 mm) drop front curb. Includes integral stainless steel drain assembly and strainer plate and in various colors.



TSBCR1000 28" x 28" (711 mm x 711 mm)

Neo-corner mop service basin. 12" (305 mm) deep curbs with 6" (152 mm) drop front curb. Stainless steel cap on drop front curb only. Includes integral stainless steel drain assembly and strainer plate. Available in various colors.



TSBCR1100 28" x 28" (711 mm x 711 mm)

COLORS



501 Grey Cement with White Chips (standard color)



081 White Cement with Black and White Chips (custom order color)



100 White Cement with White Chips (custom order color)

See color options on page 20.

Stainless steel tile flanges available as a custom order.

* Custom orders cannot be cancelled and are non-refundable.

For a complete list of FIAT accessories, please visit our website at www.FIATPRODUCTS.com or call 1-800-442-1902.



MOLDED-STONE® MOP SERVICE BASINS

MODESTO™

Square, Molded-Stone with 10" (254 mm) deep, plain curbs. Stainless steel drain. Includes QDC3XH000, O.D. 4.48" (113 mm), I.D. 3.4" (86 mm) for use with 3.5" (89 mm) O.D. pipe.



MSB2424 24" x 24" (610 mm x 610 mm)

MODESTO

Rectangular, Molded-Stone with 10" (254 mm) deep, plain curbs. Includes QDC3XH000 quick drain connector, integral stainless steel drain assembly, 3" stainless steel dome strainer plate.

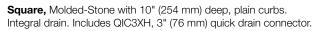


MSB3624 36" x 24" (914 mm x 610 mm)

Square, Molded-Stone with 10" (254 mm) deep, plain curbs. Integral drain. Includes 830AA faucet, 832AA hose and bracket, 889CC mop hanger bracket, and QIC3XH, 3" (76 mm) quick drain connector.



MSBIDTG2424 24" x 24" (610 mm x 610 mm)





MSBID2424 24" x 24" (610 mm x 610 mm)



COLOR

100 White (only)

RECOMMENDED UPGRADES AND PARTS

TERRAZZO KIT	Terrazzo repair kit – repair small cracks and nicks with this complete repair kit	
832AA000	Hose/bracket combination – 30" (762 mm) long, flexible, heavy-duty 5/8" (16 mm) cloth reinforced, rubber hose with 3/4" (19 mm) chrome coupling, and 6" x 3" (152 mm x 76 mm) stainless steel bracket with rubber grip	
889CC000	Mop hanger bracket – constructed of 22 gauge #304 stainless steel	
830AA000	Service faucet – chrome plated, with vacuum breaker, integral stops, adjustable wall brace, pail hook and 3/4" (19 mm) hose thread on spout, 8" (203 mm) centerset, 6.6 gpm, 80 psi	
833AA000	Silicone sealant – one (1) recommended for installation	
QDC32000	Quick Drain Connector – 3" (76 mm) with 2" (51 mm) hole, EFS basins	
1453BB000	Strainer plate – flat type constructed of 18 gauge #304 stainless steel	
STR1000	MSB two-piece strainer basket – dome style – for model MSB2424 and MSB3624	
E77AA24000	Bumper guard – two (2) 24" (610 mm) extruded vinyl construction	
E88AA24000	Bumper guard – two (2) 24" (610 mm) stainless steel construction	
E77AA36000	Bumper guard – one (1) 36" (914 mm) and one (1) 24" (610 mm) constructed of extruded vinyl	
E88AA36000	Bumper guard – one (1) 36" (914 mm) and one (1) 24" (610 mm) constructed of stainless steel	
1239BB24000	Bumper guard –18" (457 mm) constructed of aluminum with vinyl insert	
1239BB32000	Bumper guard – 26" (660 mm) constructed of aluminum with vinyl insert	
1239BB36000	Bumper guard – 30" (762 mm) constructed of aluminum with vinyl insert	
38640020000	Wall guard – screw bag – For MSG Series	
MSG2424000	Wall guard – two (2) 24" x 12" (610 mm x 305 mm) stainless steel panels plus corner bracket	
MSG24000	Wall guard – one (1) extra 24" x 12" (610 mm x 305 mm) stainless steel panel	
MSG2828000	Wall guard – two (2) 28" x 12" (711 mm x 305 mm) stainless steel panels plus corner bracket	
MSG28000	Wall guard – one (1) extra 28" x 12" (711 mm x 305 mm) stainless steel panel	
MSG3232000	Wall guard – two (2) 32" x 12" (813 mm x 305 mm) stainless steel panels plus corner bracket	
MSG32000	Wall guard – one (1) extra 32" x 12" (813 mm x 305 mm) stainless steel panel	
MSG3636000	Wall guard – two (2) 36" x 12" (914 mm x 305 mm) stainless steel panels plus corner bracket	
MSG36000	Wall guard – one (1) extra 36" x 12" (914 mm x 305 mm) stainless steel panel	
MSG3624000	Wall guard – one (1) 36" x 12" (914 mm x 305 mm) and one (1) 24" x 12" (610 mm x 305 mm) stainless steel panel plus corner bracket	
MSGBRKT000	Corner bracket – one (1) extra corner bracket	
STRID2000	Flat stainless steel strainer for the MSBID only	

QIC & QDC QUICK CONNECT GASKET APPLICATIONS

GASKET		FIAT® PRODUCT APPLICATION	HEIGHT	O.D.	I.D.	FOR USE WITH
0	QIC2000	ADAF Gelcoat and Cascade™	1.000	3.050	2.270	2.375 O.D. Pipe
0	QIC2CP000	ADAF Gelcoat and Cascade	1.175	3.080	2.000	2.125 O.D. Copper Pipe
0	QIC3XH000	Molded-Stone® Mop Basin – MSBID2424 – only	1.240	4.180	3.520	3.5 O.D. Pipe
0	QDC2000	Replacement for Steel Drain Cascade Floor (Rare – 10-year old floors)	1.150	3.050	2.275	2.375 O.D. Pipe
0	QDC2CP000	Replacement for Steel Drain Cascade Floor (Rare – 10-year old floors)	1.300	3.100	2.025	2.125 O.D. Copper Pipe
	QDC4000	Terrazzo shower floors	1.000	2.950	2.350	2.375 O.D. Pipe
0	QDC3XH000	Terrazzo Mop Service Basins and Molded-Stone Mop Basins (MSB Standard)	1.240	4.480	3.400	3.5 O.D. Pipe
0	QDC3SN000	Terrazzo Mop Service Basins and Molded-Stone Mop Basins	1.250	4.400	3.200	3.5 O.D. Pipe
0	QDC32000	Terrazzo Mop Service Basins and Molded-Stone Mop Basins (EFS Basins)	1.350	4.400	2.250	2.375 O.D. Pipe
0	QIC32000	Molded-Stone Mop Basin – MSBID2424 – only	1.240	4.100	2.220	2" PVC Pipe
0	QIC3SN000	Molded-Stone Mop Basin – MSBID2424 – only	1.240	4.100	2.220	3" Soil Pipe

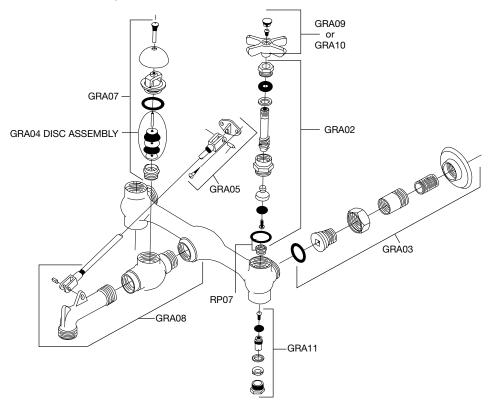
For a complete list of FIAT accessories, please visit our website at www.FIATPRODUCTS.com or call 1-800-442-1902.

SERVICE FAUCET

	DESCRIPTION	SHIP WT. (lbs/kg)	CUBES (Ft.³)
830AA000	Chrome plated Faucet with vacuum breaker Integral stops Adjustable wall brace Pail hook and 3/4" (19 mm) hose thread on spout 8" (203 mm) centerset	2 lbs (1 kg)	.41

RECOMMENDED UPGRADES AND PARTS

GRA02000	Handle mounting group assembly – includes part number GRA02
GRA03000	Coupling assembly – includes part number GRA03
GRA05000	Brace assembly – includes part number GRA05
GRA07000	Vacuum breaker and disc assembly – includes part number GRA07
GRA08000	Complete body assembly – includes part number GRA08
GRA09000	Handle assembly (cold) – includes part number GRA09
GRA10000	Handle assembly (hot) – includes part number GRA10
GRA11000	Integral stop assembly – includes part number GRA11
RP07000	Seat – one (1) per package





SHOWER FLOORS

When it comes to choices, FIAT has an extensive selection of **shower floors,** including a range of materials, sizes, shapes, colors, and ADA compliant options. And all of these are backed with FIAT's history of safety, durability, and reliability.



TERRAZZO SHOWER FLOORS

MONTEREY™

Single threshold, square terrazzo shower floor with stainless steel strainer plate, 2" drain, and three (3) stainless steel flanges. Available in various colors.



Custom Order Colors:

100 – White Cement with White Chips 501 – Grey Cement with White Chips

30MFT

30" x 30" (762 mm x 762 mm)

32" x 32" (813 mm x 813 mm)

34" x 34" (864 mm x 864 mm)

36MFT 36" x 36" (914 mm x 914 mm)

40MFT 40" x 40" (1016 mm x 1016 mm)

42MFT 42" x 42" (1067 mm x 1067 mm) **48MFT**

48" x 48" (1219 mm x 1219 mm)

Custom Order: MFTSPEC*

MONTEREY

Single threshold, rectangular terrazzo shower floor with stainless steel strainer plate, and three (3) stainless steel flanges. Available in various colors.



Custom Order Colors:

100 – White Cement with White Chips 501 – Grey Cement with White Chips

3632MFTR

36" x 32" (914 mm x 813 mm) 4232MFTR

42" x 32" (1067 mm x 813 mm) **4236MFTR**

42" x 36" (1067 mm x 914 mm) 4832MFTR

48" x 32" (1219 mm x 813 mm)

4836MFTR

48" x 36" (1219 mm x 914 mm) **6030MFTR**

60" x 30" (1524 mm x 762 mm) **6032MFTR**

60" x 32" (1524 mm x 813 mm)

3236MFTRS

3642MFTRS

3648MFTRS

6034MFTR 60" x 34" (1524 mm x 864 mm)

6036MFTR 60" x 36" (1524 mm x 914 mm)

Custom Order: MFTRSPEC*

32" x 36" (813 mm x 914 mm)

36" x 42" (914 mm x 1067 mm)

36" x 48" (914 mm x 1219 mm)

Custom Order: MFTRSPEC*

MONTEREY

Single threshold (short side), **rectangular** terrazzo shower floor with stainless steel strainer plate, 2" drain, and three (3) stainless steel flanges. Available in various colors.



100 – White Cement with White Chips 501 – Grey Cement with White Chips

For a complete list of FIAT accessories, please visit our website at www.FIATPRODUCTS.com or call 1-800-442-1902.

MONTEREY

Double threshold, square terrazzo shower floor with stainless steel strainer plate, 2" drain, and two (2) stainless steel. Available in various colors.



32MFTD

32" x 32" (813 mm x 813 mm)

Custom Order: MFTDSPEC*

Custom Order Colors:

100 - White Cement with White Chips

MONTEREY

Neo-corner, terrazzo shower floor with stainless steel strainer plate, 2" drain, and two (2) stainless steel flanges. Available in various colors.



32MFTC

32" x 32" (813 mm x 813 mm) **34MFTC** 34" x 34" (864 mm x 864 mm)

36MFTC 36" x 36" (914 mm x 914 mm)

Custom Order: MFTCSPEC*

Custom Order Colors:

100 - White Cement with White Chips

GIBRALTAR™

Single threshold, square terrazzo shower floor with stainless steel strainer plate and 2" drain.



RM

36" x 36" (914 mm x 914 mm)

COLORS

081 White Cement with Black and White Chips (standard color)



100 White Cement with White Chips (custom order color)



501 Grey Cement with White Chips (custom order color)

* Custom orders cannot be cancelled and are non-refundable. See color options on page 20.

SHOWER FLOORS

MOLDED-STONE® SHOWER FLOORS

CASCADE™

Single threshold, square or rectangular Molded-Stone shower floor with integral drain, QIC2 quick drain connector, color-matched, plastic strainer, and three-sided integral flange. Recessed for floor installation.



32WL

32" x 32" (813 mm x 813 mm)

34" x 34" (864 mm x 864 mm)

36" x 36" (914 mm x 914 mm) 4242WL

42" x 42" (1067 mm x 1067 mm) 42WL

42" x 34" (1067 mm x 864 mm) 4832WL

48" x 32" (1219 mm x 813 mm)

48WL48" x 34" (1219 mm x 864 mm) **54WL**

54" x 34" (1372 mm x 864 mm) 60WL

60" x 34" (1524 mm x 864 mm)

Neo-corner, Molded-Stone shower floor with integral drain, QIC2 quick drain connector, color-matched, plastic strainer, and two-sided integral flange. Recessed for floor installation.



36WLC

36" x 36" (914 mm x 914 mm) 38WLC

38" x 38" (965 mm x 965 mm)

Double threshold, square Molded-Stone shower floor with integral drain, QIC2 quick drain quick drain connector, color-matched, plastic strainer, and two-sided integral flange. Recessed for floor installation.



36WLD

36" x 36" (914 mm x 914 mm)



13

DRAIN DETAIL

COLOR

100 White (only)

For a complete list of FIAT accessories, please visit our website at www.FIATPRODUCTS.com or call 1-800-442-1902.

BARRIER-FREE SHOWER FLOORS

TERRAZZO WHEELCHAIR RECEPTOR FLOORS

MONTEREY™

No threshold, terrazzo wheelchair receptor with stainless steel strainer plate, 2" drain, and three (3) stainless steel flanges. Recessed for floor installation. ADA compliant.



ADATN3636 ◆

36" x 36" (914 mm x 914 mm) ADATN6030

60" x 30" (1524 mm x 762 mm) ADATN6036

60" x 36" (1524 mm x 914 mm)

Custom Order: ADATSPEC*

SEQUOIA™

No threshold, terrazzo wheelchair receptor with ramp, stainless steel strainer plate, 2" drain and three (3) stainless steel flanges. Recessed for floor installation. ADA compliant.



WTR4990 ◆

WTR5006

36" x 36" (914 mm x 914 mm) WTR4995 (Not ADA compliant) 39" x 39" (991 mm x 991 mm)

60" x 30" (1524 mm x 762 mm)

WTR5007 60" x 36" (1524 mm x 914 mm)

Custom Order: WTRSPEC*

HUNTINGTON™

No threshold, terrazzo wheelchair receptor with ramp, stainless steel strainer plate, 2" drain, and three (3) stainless steel flanges. ADA compliant.



ADAWN3636 ◆

36" x 36" (914 mm x 914 mm) ADAWN6030

60" x 30" (1524 mm x 762 mm) ADAWN6036

60" x 36" (1524 mm x 914 mm) Custom Order: ADAWSPEC*

GALAXY™

No threshold, gelcoat fiberglass wheelchair receptor with metal drain, polished chrome plated strainer, 2" drain, and 3-sided integral flange. Recessed for floor installation. ADA compliant.

GELCOAT WHEELCHAIR RECEPTOR FLOOR



COLOR - GELCOAT

100 White (only)

ADAF3636 ◆

36" x 36" (914 mm x 914 mm) ADAF6030 60" x 30" (1524 mm x 762 mm)

ADAF6036

60" x 36" (1524 mm x 914 mm)

COLORS - TERRAZZO



081 White Cement with Black and White Chips (standard color)



100 White Cement with White Chips (custom order color)



501 Grey Cement with White Chips (custom order color)



See color options on the inside back cover.

For a complete list of FIAT accessories, please visit our website at www.FIATPRODUCTS.com or call 1-800-442-1902.





Meets the Americans with Disabilities Act guidelines and ANSI A117.1 requirements for accessible and usable building facilities.

- → 36" x 36" shower walls must measure 36" x 36" when inspected
- → Thresholds must be 1/2" or less when inspected
- ◆ Check local codes





LAUNDRY TUBS

For utility and laundry rooms, you can count on FIAT products for the broadest selection of laundry tubs and related accessories. Whether you need a wall-hung, drop-in, or appliance depth **laundry tub** for a commercial or residential setting, FIAT has the best solution for you.



FLOOR MOUNT LAUNDRY TUBS

Compression Molded-Stone®, single bowl with white baked enamel steel legs, strainer, and plug. Less faucet and supply line. Available in bulk pack.



FL1
23" x 21-1/2" (584 mm x 546 mm)
FL1-BULKWC
84 pack of model FL1

84 pack of model FL1

Heavy duty polyethylene, single bowl laundry tub with white baked enamel steel legs, integral drain, and drain plug. Less faucet and supply line.



SF1F Tuf-Tub™20" x 23-7/8" (508 mm x 606 mm) **SF1F/A1100**SF-1F + A1000 deck faucet

Appliance depth, compression Molded-Stone, single bowl with white baked enamel steel legs, integral drain, and plug. Less faucet and supply line. Available in To Go* and in bulk pack.



20" x 24" (508 mm x 610 mm)

FL7TG

FL7 + A1000 faucet + p-trap + supply line

FL7-BULKWC

84 pack of model FL7 shipped with cartons and hardware

Appliance depth, compression Molded-Stone, double bowl with white baked enamel steel legs, drain assembly, strainers, and drain plugs. Less faucet and supply line. Available in bulk pack. Also available with A1000 faucet.



FLTDII
40" x 24" (1016 mm x 610 mm)
FLTDII/A1100
FLTD + A1000 deck faucet
FLTDII-BULKWC
20 pack of model FLTD11 shipped with cartons and hardware

DROP-IN LAUNDRY TUBS

Compression Molded-Stone, single bowl with hanger, drain, and drain plug. Less faucet and supply line. Available in bulk pack.



23" x 21-1/2" (584 mm x 546 mm)
DL1-BULKWC
60 pack of model DL1 laundry tubs with cartons and hardware

Molded-Stone self-rimming, single bowl utility sink with standard 3-1/2" (89 mm) drain opening. 9-1/2" deep (241 mm). Includes four (4) mounting clips and screws. Less faucet and supply line.



DL1720 17" x 20" (432 mm x 508 mm)

COLOR

100 White (only)

For a complete list of FIAT accessories, please visit our website at www.FIATPRODUCTS.com or call 1-800-442-1902.

LAUNDRY TUBS

WALL MOUNT LAUNDRY TUBS

Compression Molded-Stone®, single bowl laundry tub with hanger, strainer, and drain plug. Less faucet and supply line. Available in bulk pack.



L1 23" x 21-1/2" (584 mm x 546 mm) L1-BULKWC 84 pack of model L1

Heavy duty polyethylene, single bowl laundry tub with hanger, integral drain, and drain plug. Less faucet and supply line. Available in bulk pack. Available with A1000 faucet.



SF1W Tuf-Tub™ 20" x 24" (508 mm x 610 mm) **SF1W/A1100** SF-1W + A1000 deck faucet

Appliance depth, compression Molded-Stone, single bowl laundry tub with hanger, integral drain, and drain plug. Less faucet and supply line. Available in To Go* and in bulk pack.



20" x 24" (508 mm x 610 mm) L7TG

L7 + A1000 faucet + p-trap + supply line

L7-BULKWC

84 pack of model L7 shipped with cartons and hardware

Appliance depth, compression Molded-Stone, double bowl laundry tub with hanger, drain assembly, strainers, and drain plugs. Less faucet and supply line. Available in bulk pack. Also available with A1000 faucet



LTDII40" x 24" (1016 mm x 610 mm)

LTDII/A1100 FTLD11 + A1000 deck faucet

LTDII-BULKWC

20 pack of model FLTD11 shipped with cartons and hardware

LAUNDRY TUB-TO-GO*

Polypropylene, single bowl laundry tub with legs. Includes laundry tub with legs, chrome plated faucet, integral drain with plug, p-trap, and supply line.



PA11 20" x 24" (508 mm x 610 mm)

Heavy duty polyethylene, single bowl, laundry tub with legs. Includes A1000 faucet, integral drain with plug, p-trap, and supply line.



TAT1 20" x 23-7/8" (508 mm x 606 mm)

Polyethylene, single bowl laundry tub with legs, integral drain, and drain plug. Less faucet and supply line. Available in bulk pack.



P1 20" x 24" (508 mm x 610 mm) P1-BULKWC



COLOR



^{*}To Go includes laundry tub, A1000 faucet, p-trap, and supply line.

For a complete list of FIAT accessories, please visit our website at www.FIATPRODUCTS.com or call 1-800-442-1902.

RECOMMENDED UPGRADES AND PARTS

A1000	Faucet – 4" (102 mm) centerset, chrome plated, metal constructed faucet with 4" (102 mm) blade handles, 6-3/4" (171 mm) 360° swing spout, aerator, and hose adaptor	
01898800100	Leg – one (1) 21" (533 mm) one-piece, durable, metal leg	
01898900000	Hanger – 18-7/8" (479 mm) one-piece, durable, metal hanger	
00727402000	Hardware kit – one (1) drain, one (1) drain plug, four (4) aluminum mounting clips, and screws – model DL1 only	
0017204000	Hardware kit – four (4) aluminum mounting clips and screws and installation instructions – model DL1720 only	
02727901100	Hardware kit -one (1) drain, one (1) drain plug, four (4) white legs, one (1) screw bag, and installation instructions - FL1 only	
02727900000	Hardware kit – one (1) drain, one (1) drain plug, four (1) bracket, one (1) screw bag, and installation instructions – L1 only	
02883900100	Hardware kit – drain, plug, four (4) legs, screw bag, and installation instructions – SF1F, L1, P1 only	
02883901000	Hardware kit – one (1) tail nut, one (1) drain stopper, one (1) plastic bracket set, one (1) metal wall bracket, one (1) screw bag, and installation instructions – FL1 only	
02883902000	Hardware kit - drain, bracket, screw bag, and installation instructions - SF1W only	
02883903000	Hardware kit – A1 faucet, p-trap,supply line – FL7TC and L7TG only	
02898904100	Leg pack – faucet, plug, screen bag, legs, twin tub waste pipes – FLTDII only	
02898905000	Hardware kit – faucet, plug, screen bag, bracket, twin tub waste pipes – LTDII only	
A2000	Overflow tube – 12" (305 mm) plastic construction	

OPTIONAL UPGRADES AND PARTS

A17000	Clamp-on faucet – chrome plated with 4" (102 mm) blade handles, 8" (203 mm) swing spout, angled hose connection for overhead supplies (102 mm), 6-3/4" (171 mm) 360° swing spout, aerator, and hose adaptor	
02883906000	Hardware kit – one polished chrome faucet with spout, one (1) p-trap, and two (2) supply lines	
02883900700	Hardware kit – one (1) screw bag, one (1) tail nut and stopper, four (4) legs – PA11 only	
02883900100	Hardware kit – one polished chrome faucet with spout, one (1) p-trap, and two (2) supply lines – PA11 only	

WARRANTY

AS AMERICA, INC. LIMITED ONE YEAR WARRANTY FOR PERSONAL RESIDENTIAL AND COMMERCIAL USE OF FIAT® PRODUCTS WARRANTY COVERAGE

AS America, Inc. ("American Standard") warrants FIAT® Products against defects in material and workmanship under both normal residential and commercial use for long as it is owned by the original purchaser for a period of one (1) year from the date of first purchase.

This warranty is provided for the exclusive benefit of the initial consumer purchaser or owner. This warranty is non-transferable to subsequent purchasers or owners. The sole exception to the non-transferability of this warranty is that if this product is purchased by a plumber, contractor or other service provider, this warranty extends to the first residential and commercial property owner on whose behalf the product was purchased for installation. This warranty applies only to FIAT® Products installed in the United States of America, Canada or Mexico.

If a defect arises and a valid claim is received, American Standard will, at its option, either (1) repair the product, (2) replace the product or any part therein with a FIAT product of equal or similar type and size, or (3) refund to the consumer the wholesale price of the product. If American Standard elects to refund the wholesale price to the consumer, American Standard shall have no further obligation to its wholesale customer, or any contractor with respect to such product. Goods proven to be defective will be replaced after proper inspection, but no claims for damages incurred or for work done thereon will be allowed. Replacements when supplied will be shipped at no cost to the consumer.

EXCLUSIONS AND LIMITATIONS

- 1. This warranty only applies to products purchased through an authorized FIAT® Products dealer or re-seller.
- 2. This warranty does not apply to defects or damage caused by non-genuine FIAT parts, installation error, product abuse, product misuse, improper maintenance, improper care or cleaning, improper repair or installation, and/or movement or transfer of the product from its original installation location (whether performed by you, a plumber, a contractor or a service company). Because improper care and cleaning can cause significant damage to the product, it is strongly recommended that you follow the Care and Cleaning Instructions (as well as the other instructions) that accompanied the product.
- 3. American Standard is not responsible for labor charges and/or damage incurred during installation, repair or replacement.
- American Standard does not warrant that this product and/or its installation complies with local code requirements.
 American Standard recommends that you consult with a plumbing contractor about local code requirements.

TO THE EXTENT PERMITTED BY LAW, THIS WARRANTY IS EXCLUSIVE AND IN LIEU OF ALL OTHER WARRANTIES, WHETHER ORAL OR WRITTEN, STATUTORY, EXPRESS OR IMPLIED.

AMERICAN STANDARD HEREBY EXCLUDES SPECIAL, INCIDENTAL AND CONSEQUENTIAL DAMAGES FOR ANY BREACH OF ANY EXPRESS OR IMPLIED WARRANTY APPLICABLE TO THIS PRODUCT.

Some states do not allow the exclusion or limitation of incidental or consequential damages, so the above limitations and exclusions may not apply to you. This warranty gives you specific legal rights, and you may also have other rights which vary from state to state (or province, as applicable).

OBTAINING WARRANTY SERVICE

If you believe that you have a warranty claim, contact American Standard, either through an authorized AS America, Inc. dealer or re-seller, or by writing:

In the United States:

AMERICAN STANDARD BRANDS™
One Centennial Avenue
Piscataway, New Jersey 08854
Attention: Director of Consumer Affairs

For residents of the United States, warranty information may also be obtained by calling the following toll free number: (800) 442-1902

www.americanstandard.com

In Canada:

AS CANADA ULC 5900 Avebury Rd. Mississauga, Ontario Canada L5R 3M3

Toll Free: (800) 387-0369

www.americanstandard.ca

In Mexico:

AMERICAN STANDARD® B&K MEXICO S. de R.L. de C.V. Via Morelos #330 Col. Santa Clara Ecatepec 55540 Edo. Mexico

_ ..._

Toll Free: 01-800-839-1200

www.americanstandard.com.mx

Please be sure to provide all pertinent information regarding your claim, including a complete description of the problem, the product, model number, color, finish, purchase date, and from whom the product was purchased.

For other information, or to obtain the name and address of the service and repair facility nearest you, call (800) 442-1902 (in the United States); (800) 387-0369 (in Canada) and 01-800-839-1200 (in Mexico) or visit www.FIATPRODUCTS.com.

COLOR OPTIONS




STANDARD COLORS AND CUSTOM ORDER COLOR AVAILABILITY

	STANDARD COLOR	CUSTOM ORDER COLOR		
	MOP SERVICE BASINS			
TERRAZZO	501 Grey Cement with White Chips	081 White Cement with Black and White Chips		
TEIMAZZO	301 diey Gement with White Onips	100 White Cement with White Chips		
MOLDED-STONE	100 White	None		
	SHOWER FLOORS			
TERRAZZO	081 White Cement with Black	100 White Cement with White Chips		
TEIMAZZO	and White Chips	501 Grey Cement with White Chips		
MOLDED-STONE	100 White	None		
	BARRIER-FREE SHOWER FLOORS			
TERRAZZO	081 White Cement with Black	100 White Cement with White Chips		
TERRAZZO	and White Chips	501 Grey Cement with White Chips		
GELCOAT	100 White	None		
	LAUNDRY TUBS			
LAUNDRY TUBS	100 White	None		

Custom Order Terrazzo forms available at www.FIATPRODUCTS.com/resources. Custom orders cannot be cancelled and are non-refundable.

NOTES	





www.FIATPRODUCTS.com

For Customer Service Call: 1-800-442-1902 or fax 1-800-327-9387

FIAT, Molded-Stone, Tuf-Tub, and American Standard are registered trademarks of American Standard Brands. Cascade, Balboa, Radcliffe, Monterrey, Sierra, Gibraltar, Huntington, Sequoia, Galaxy, Modesto, and Stockton are trademarks of American Standard Brands.

