860T and 861T **Push Button Electronic Shower**





SPECIFICATION: (EXAMPLE)

- Push button electronic shower system
- Hardwire 24 VAC to 6 VDC or Battery 4 "AA" 6 VDC
- · Stainless steel cover with S/S vandal resistant mounting screws
- Metal mounting box
- Field adjustable shower time
- Slow-closing solenoid valve
- · Integral stop
- Tempered water supplied to solenoid valve (except control box options No. 3 and 6)

with... (add shower required)

with... (add control/sensor box required)

with... (hardwire with battery backup – specify separately – see next page)

with... (transformer – specify separately – see next page)

860T167





Engineer/Architect Approval

Model Specified:

CONTROL BOX

Approval: Date:

MODEL NUMBER EXAMPLE:

Configurations vary, see below for availability.

860T168

Power Supply

0 = Hardwire operated

1 = Battery operated

Shower

 $\mathbf{0} = No$ shower head

 $\mathbf{5} = \text{Hand shower w/24" SS grab bar and ADA slide}$

6 = 30° VR wallmount shower head

 $7 = 30^{\circ}$ VR forged wallmount shower head

Control Box

- 3 = 8" Recessed box, no mixing valve
- **6** = Components only UNASSEMBLED,
 - 4" box, no mixing valve
- 7 = 10" Recessed box, pressure balance mixing valve
- 8 = 10" Recessed box, thermostatic mixing valve

AVAILABLE



	MODELS .	Recess Mounted 8" Metal Control Box, Mixing Valve Required (Order separately)		Components only, Unassembled, 4" Metal Control Box Mixing Valve Required (Order separately)		Recess Mounted 10" Metal Control Box User Controlled Pressure Balance Mixing Valve		Recess Mounted 10" Metal Control Box Concealed Thermostatic Mixing Valve	
		HARDWIRE	BATTERY OPERATED	HARDWIRE	BATTERY OPERATED	HARDWIRE	BATTERY OPERATED	HARDWIRE	BATTERY OPERATED
	No Shower Head (Note 1)	860T103	861T103	860T106	861T106	860T107	861T107	860T108	861T108
ER	Hand Shower with 2 Check Valves, 24" SS Bar with ADA Slide 1.5 gpm (5.7 L/min)	860T153		860T156		860T157		860T158	
a included	30° Vandal Resistant Cast Wallmount Shower Head 1.5 gpm (5.7 L/min)					860T167	861T167	860T168	
	30° Vandal Resistant Forged Wallmount Shower Head 1.5 gpm (5.7 L/min)					860T177	861T177	860T178	

860T and 861T Push Button Electronic Shower





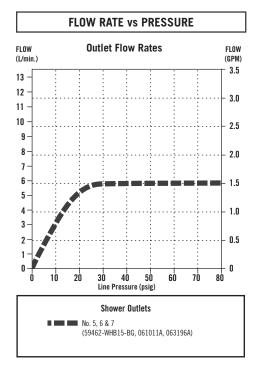
APPROVALS:

- · CSA certified
- Complies to ASME A112.18.1/CSA B125.1
- Indicates compliance to ICC/ANSI A117.1
- Control/Sensor Box Option 7, Pressure Balancing Valve, complies with ASSE 1016/ASME A112.1016/ CSA B125.16
- Control/Sensor Box Option 8, Thermostatic Mixing Valve certified to CSA B.125.3. Complies with ASSE 1069 and ASSE 1070/ASME A112.1070/ CSA B125.70.
- Hand shower back flow protection provided by two integral certified check valves in series, which operate independently, ASME A112.18.3

(Contact Delta Representative for State and/or Local Approvals.)

Patented

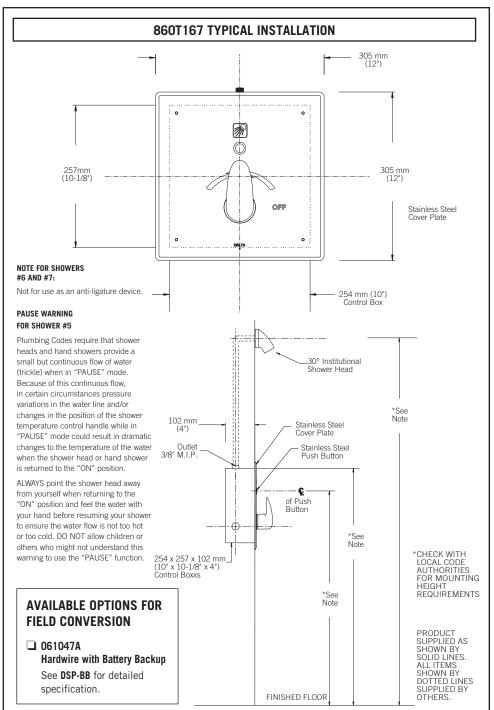




OPERATION:

- Shower flows when push button is activated.
- Adjustable maximum continuous run time 10 minutes.
- Factory set to 3 minutes.

NOTE: For optimum performance of this product,we recommend a system pressure between 20 and 80 PSI static. This product will operate up to a maximum of 125 PSI static per ANSI and CSA requirements. However, we do not recommend pressures above 80 PSI. Thermal expansion or leaking pressure reducing valves may require use of expansion tanks or relief valves to ensure your system never exceeds its maximum intended pressure setting.



OPTIONAL ACCESSORIES										
/	✓ TRANSFORMERS									
	060704A 110 to 24 VAC Class 2 20 VA (Up to 5 Electronic Valves)									
	060771A 110 to 24 VAC Class 2 40 VA (Up to 10 Electronic Valves)									
/	✓ CORDS									
	060902A 36" Solenoid Extension Cord									

Note: Measurements may vary ± 6mm (0.25")

Refer to www.specselect.com for individual models.

Product supplied as shown by solid lines. All items shown by dotted lines supplied by others.





TEMPERED WATER - ASSEMBLED CONTROL BOX

860T AND 861T SERIES #3 CONTROL BOX

/	PRODUCT NO.			VALVE TYPE	MOUNT TYPE	COVER	
	860T1		3	Push Button Shower Valve – Hardwire	Recess Mounted	254 mm (10") Stainless Steel	
	861T1		3	Push Button Shower Valve – Battery	Recess Mounted	254 mm (10") Stainless Steel	

860T AND 861T SERIES

Battery Operated – Batteries and battery pack supplied.

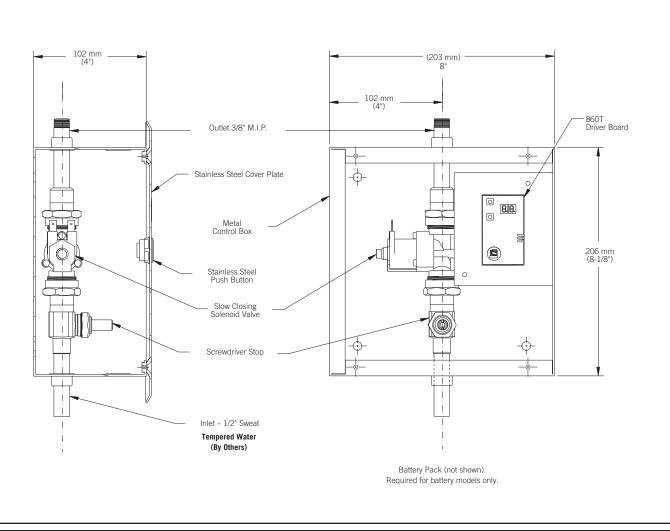
Hardwire Version comes complete with Watertight Connector and Hardwire Converter 24 VAC to 6.4 VDC.

Hardwire with Battery Backup comes complete with Watertight Connector, Hardwire Converter 24 VAC to 5 VDC and 9V battery. **See DSP-BB for detailed specification**.

COMPENSATING VALVE NOTE:

Models with Control Box #3 selected are for use with automatic compensating valves rated at or less than the CV value shown for the different shower head selection below.

MODELS WITH CONTROL BOX #3	CV VALUE @ 45 PSI (310 kPa)		
Plus Shower #5	1.28 gpm (4.8 L/min)		
Plus Shower #6	1.38 gpm (5.22 L/min)		
Plus Shower #7	1.36 gpm (5.15 L/min)		







COMPONENTS ONLY UNASSEMBLED

860T AND 861T SERIES #6 CONTROL BOX

V	PRODUCT NO.			VALVE TYPE	MOUNT TYPE	COVER	
	860T1		6	Push Button Shower Valve – Hardwire	Recess Mounted	114mm (4-1/2") Stainless Steel	
	861T1		6	Push Button Shower Valve – Battery	Recess Mounted	114mm (4-1/2") Stainless Steel	

860T AND 861T SERIES

Battery Operated – Batteries and battery pack supplied.

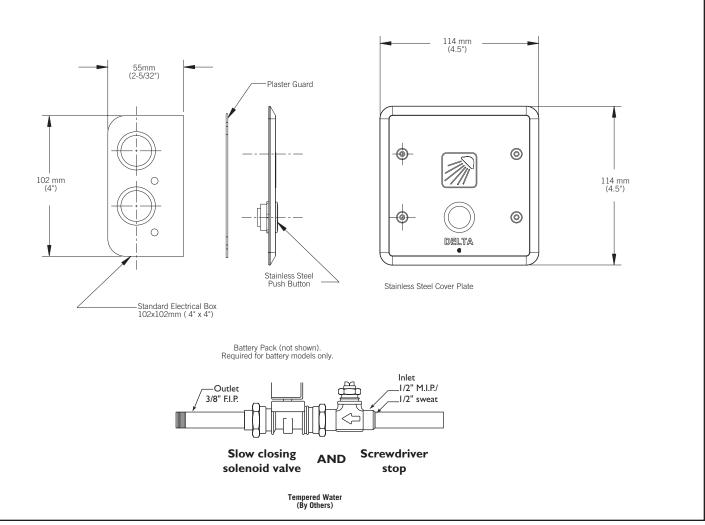
Hardwire Version comes complete with Watertight Connector and Hardwire Converter 24 VAC to 6.4 VDC.

Hardwire with Battery Backup comes complete with Watertight Connector, Hardwire Converter 24 VAC to 5 VDC and 9V battery. **See DSP-BB for detailed specification.**

COMPENSATING VALVE NOTE:

Models with Control Box #6 selected are for use with automatic compensating valves rated at or less than the CV value shown for the different shower head selection below.

MODELS WITH CONTROL BOX #6	CV VALUE @ 45 PSI (310 kPa)		
Plus Shower #5	1.28 gpm (4.8 L/min)		
Plus Shower #6	1.38 gpm (5.22 L/min)		
Plus Shower #7	1.36 gpm (5.15 L/min)		







PRESSURE BALANCING MIXING VALVE ASSEMBLED CONTROL BOX

860T AND 861T SERIES #7 CONTROL BOX

V	PRODUCT NO.			VALVE TYPE	MOUNT TYPE	COVER	
	860T1		7	Push Button Shower Valve – Hardwire	Recess Mounted	305mm (12") Stainless Steel	
	861T1		7	Push Button Shower Valve – Battery	Recess Mounted	305mm (12") Stainless Steel	

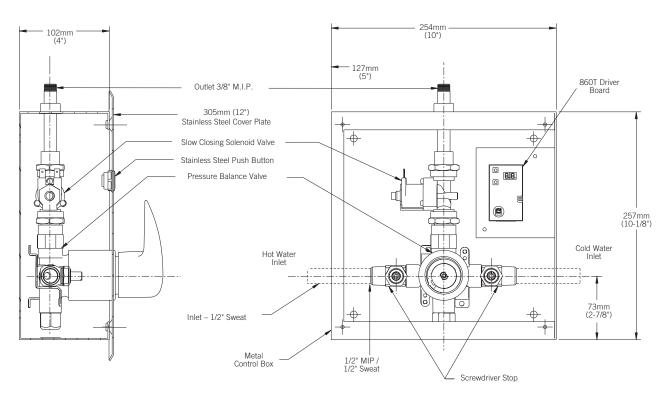
860T AND 861T SERIES

Battery Operated – Batteries and battery pack supplied.

Hardwire Version comes complete with Watertight Connector and Hardwire Converter 24 VAC to 6.4 VDC.

Hardwire with Battery Backup comes complete with Watertight Connector, Hardwire Converter 24 VAC to 5 VDC and 9V battery. **See DSP-BB for detailed specification**.

Models supplied without a shower head must be used with shower heads rated at 4.5 L/min @ 310 kPa (1.2 gpm @ 45 psi) or higher.



PIPING SHOWN WITH DOTTED LINES SUPPLIED BY OTHERS.

Battery Pack (not shown). Required for battery models only.





THERMOSTATIC BALANCING MIXING VALVE ASSEMBLED CONTROL BOX

860T AND 861T SERIES #8 CONTROL BOX

V	PRODUCT NO.			VALVE TYPE	MOUNT TYPE	COVER
	860T1		8	Push Button Shower Valve – Hardwire	Recess Mounted	305mm (12") Stainless Steel
	861T1		8	Push Button Shower Valve – Battery	Recess Mounted	305mm (12") Stainless Steel

860T AND 861T SERIES

Battery Operated - Batteries and battery pack supplied.

Hardwire Version comes complete with Watertight Connector and Hardwire Converter 24 VAC to 6.4 VDC.

Hardwire with Battery Backup comes complete with Watertight Connector, Hardwire Converter 24 VAC to 5 VDC and 9V battery. **See DSP-BB for detailed specification**.

Models supplied without a shower head must be used with shower heads rated at 1.3 L/min @ 310 kPa (0.35 gpm @ 45 psi) or higher.

