



#### **TABLE OF CONTENTS**

ROBERN: ENGINEERS OF THE UNEXPECTED // 4 BEHIND THE DESIGN // 6 CELEBRATING 50 YEARS // 8 HISTORY OF ROBERN // 10 COLLABORATIVE DESIGN // 12 TRENDS // 14 ROBERN DESIGNER // 22

MIRRORS // 24 VANITIES & TOPS // 40 MEDICINE CABINETS // 68 LIGHTING // 94

EXPERIENCE ENHANCERS // 128 COLORS & FINISHES // 130 PRODUCT COMPARISON GUIDE // 132





#### ROBERN: ENGINEERS OF THE UNEXPECTED

At the heart of Robern is a belief that the best things in life are unexpected, which is why we treat everything we craft—from mirrors to vanities, from medicine cabinets to lighting collections—as an opportunity to go above and beyond what anyone might expect. It's the implementation of thoughtful and surprising design, technology and quality materials that can truly turn a product into a meaningful, highly personalized experience. Since 1968, this has been our sole focus. And it is why we are, and always have been, engineers of the unexpected.

robern





#### BEHIND THE DESIGN

For 50 years, Robern has utilized a design approach built around innovation and customization. As key tenets in our thinking process, Robern has consistently crafted the most state-of-the-art styling space solutions in the category. This unwavering vision also leads us to consider product pairings—which include the globally curated tile of ANN SACKS and the artfully crafted plumbing collections of KALLISTA-to create unparalleled full-suite solutions. Now, with our golden anniversary upon us, we feel more driven than ever to keep pushing the proverbial design envelope of our product portfolio. And, as a result, continue elevating daily routines so they feel anything but routine.

roperu

KALLISTA.

ANN SACKS



#### CELEBRATING 50 YEARS

#### MEANINGFUL INNOVATION

From dimmable lighting to defoggers, from automatic timing to touch control, we deliver styling space innovations that matter most to you.

#### UNPARALLELED CRAFTSMANSHIP

Aluminum and glass are two of the signature premium materials our craftspeople skillfully transform into distinctive fixtures and furnishings.

#### THOUGHTFUL DESIGN

At Robern, we believe no detail is too small—every single feature incorporated into our styling space solutions has purpose and meaning.

#### UNCOMPROMISING QUALITY

Everything Robern makes—from vanities to mirrors, medicine cabinets to lighting collections—embodies the principle of quality above all.

#### TRANSFORMING ROUTINES

Because everyday routines should never feel ordinary, it is our mission to craft quality products that noticeably transform the day-to-day.



#### HISTORY OF ROBERN

REFLECTING ON THE PAST, LOOKING TO THE FUTURE

#### 0 1968

Robern was established, first making railings before pioneering innovative cabinetry



#### 

Started offering modular solutions with cabinets and lighting



#### 1995 0 . . . . . . . . . . . .

Joined the Kohler Co. family of businesses, keeping its headquarters in Bristol, Pennsylvania

**KOHLER** 

• INDUSTRY FIRSTS



#### 1986

- Developed three-mirror medicine cabinet
- Designed recessed and surface-mount cabinets and side kits

#### 1991

- Developed high-quality task lighting
- Implemented mirror defogger
- Electrical outlets incorporated into design

#### 1992

- Created 4-, 6-, and 8-inch depth options
- Designed semirecessed solutions

#### 2014 0 .....

Upgraded medicine cabinet line to offer cabinet configurations for personalization



#### 2015 0 .....

Started offering collaborative custom design services



Introduced AiO<sub>®</sub> cabinets with integrated lighting



#### 0 2016

Launched customlighted mirrors



#### 2018

Q

Robern Designer, an online design tool, introduced



### 2010

#### 2009 0 .....

Launched Uplift® vertical medicine cabinet



#### 2010 0 .....

Introduced line of vanities as part of product offering



### 2000

#### 2009

• Interior illumination feature added

#### 2010

- Created convenient vanity night lighting
- Compact, space-efficient solutions offered

#### 2013


 Launched digital "endangered" wood pattern vanities for sustainability

#### 2014

USB port feature added

#### 2015

- Introduced one-touch LUM<sub>™</sub> Lighting with capacitive-touch dimming on cabinets
- Developed OM<sub>®</sub> Audio, cabinet speakers enabled with Bluetooth<sup>®</sup> wireless technology





# COLLABORATIVE

Fostering a collaborative design process is key to the success of a commercial project, which is why we look forward to hearing your ideas and working with you to bring your vision to life.

#### **PROCESS**

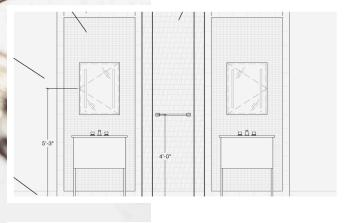
From innovative designs to tailor-made products, we work with you every step of the way.

#### **DRAFT**

We work with your sketches and measurements to create a draft.

#### DESIGN


We create detailed CAD drawings that reflect your vision.






Our craftspeople meticulously bring your design to life.







# STAGE

TREND | FASHION

DESIGNER | ANNA KROESSER &

AMELIA STRAT

With ten years of interior design experience between them, Brooklyn-based designers Anna Kroesser and Amelia Strat of Kroesser + Strat Design use modern and vintage influences to evoke a stylish, livable vibe in residential and commercial applications.

In the bathroom on the left, the pair looked to fashion designer icons for inspiration.

Using pieces from the Profiles... Collection framed in Matte Black as their creative starting point, Kroesser and Strat thoughtfully layered varying textures and elements to balance the sleek and modern look.





#### • DESIGN+ FUNCTION

#### TREND | FUNCTIONALITY DESIGNER | NICHOLAS MORIARTY

Chicago-based designer Nicholas Moriarty is the founder of Nicholas Moriarty Interiors, a nationally recognized, multidisciplinary firm specializing in eclectic, contemporary and modern designs.

His high-contrast bathroom design on the left takes functionality to a stunning new level. Aiming to fundamentally change the way in which someone interacts with the space, Moriarty incorporated the state-of-the-art Cartesian, vanity, M Series cabinets and InLine lighting.





# YOUTH

#### TREND | PERSONAL SPA DESIGNER | TERRY STRANDEMO

The principal designer of Strandemo & Associates and an ASID member for over 30 years, Terry Strandemo has led a diverse team of architects, contractors and landscapers in numerous projects all across the U.S.

Her spa-inspired sanctuary on the left underscores the importance of lighting in creating the perfect place to escape. The AiO<sub>®</sub> cabinet with integrated warm lighting option, serves to both energize the spirit and deliver a relaxing feel. The addition of the floating Cartesian vanity minimizes clutter and maximizes the clean airy vibe.





# BRIGHT IDEAS

#### TREND | EMPOWERMENT INSPIRATION | CORINNE GAIL SADOWSKY

Internationally accredited designer and Certified Aging-In-Place Specialist Corinne Gail Sadowsky founded Corinne Gail Interior Design in 2007, which focuses on private residential design models and public space designs.

If there was a single word to describe her streamlined bathroom design on the left, it is empowerment. A thoughtful combination of the right lighting, like the Vitality, mirror's integrated task lighting, and the organizational design of the Cartesian, vanity, is enough to give anyone a sense of readiness and confidence to start the day off on the right foot.

#### INTRODUCING

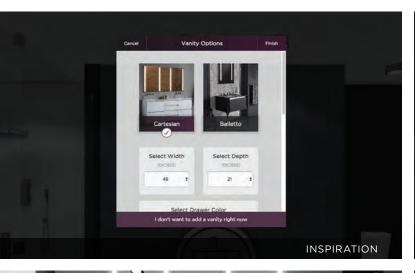
#### ROBERN DESIGNER

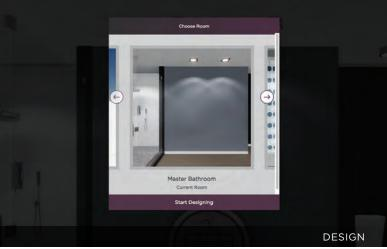


#### YOUR PARTNER THROUGHOUT THE REMODELING PROCESS

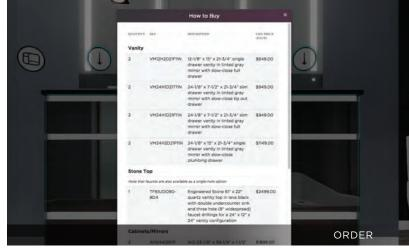
Streamline the selection and design of your bathroom styling space with our free design tool, available now for desktop. Simply enter the dimensions, select your products, mix and match finishes, and see the finished design in your layout.

Using the intuitive interface, you'll be able to view your configuration from every angle to truly visualize it in your space. Visit robern.com/designer to see how Robern Designer can simplify the design and ordering process for you.









#### 1. INSPIRATION

With our guided approach, Robern Designer allows you to select the best products for your space. Spark your creativity and see your vision in 3-D, knowing whichever pieces you select will be a perfect fit.

#### 3. SELECTION

With just a few clicks, mix and match products, colors and materials to find the pieces that reflect your personal style. From the initial floor plan to the finishing touches, we'll help you create a customized, functional styling space.

#### 2. DESIGN

Create, configure and collaborate—Robern
Designer makes each step of the design process
easy. Select from preconfigured room layouts
and use our drag-and-drop tool to design your
dream space.

#### 4. ORDER

Once you've finalized your design, Robern Designer will help you move seamlessly to the next step. Save and share your design, create a bill of materials, link to spec sheets and installation guides, and connect with a showroom that can fulfill your order.



# **GET THIS LOOK** 1] AiO<sub>\*</sub> 36" x 40" x 1½" lighted mirror with LUM<sub>\*\*</sub> Lighting at 4000 kelvin temperature, dimmable and USB charging ports 2 | Cartesian<sub>\*</sub> 24" x 15" x 21" vanity in Matte Gray with plumbing drawer and night light 3 | Cartesian 24" x 15" x 21" vanity in Matte Gray with full drawer and night light

#### MIRRORS

At the heart of every bathroom is its mirror. It's part of your routine and style. It's born to stand out. From lobby restrooms to home bars, see the difference the right mirror can make.

- 26 AIO®
- 30 VITALITY™
- 34 PROFILES™
- 36 MAIN LINE™
- 38 M SERIES

# **GET THIS LOOK** 1 | AiO . 24" x 30" x 1½" lighted mirror with LUM Lighting at 4000 kelvin temperature, dimmable, USB charging ports and OM . Audio 2 | Engineered Stone 31" x 22" quartz vanity top in Lava Black 26 robern.com/aio

#### AIO<sub>®</sub> LIGHTED MIRROR

For a mirror with a minimalist aesthetic that provides the perfect task lighting and is easy to use, our AiO lighted mirror combines a mirror, warm or cool task lighting, integrated USB ports and fine-tuned audio capability for a connected experience in your styling space.

#### FEATURES & BENEFITS

- OM<sub>®</sub> Audio: built-in speakers with *Bluetooth*<sup>®</sup> connectivity supports most Android and iOS devices. Volume controlled by device
- LUM, Lighting: integrated dimmable LED lights and one-touch lighting control with capacitive-touch switch built into the mirror
- Choose between warm, relaxing tones (2700K) that replicate indoor lighting or cool, invigorating tones (4000K), which simulate bright daylight
- Remarkably accurate color rendering at 90+ CRI, so you can see your truest reflection
- Light direction and output elminates dark shadows; provides bright, even task lighting and rich, saturated tone in your reflection
- Dimmable LED task lighting lets you select the ideal brightness for any task
- Includes two USB charging ports
- ETL-certified to UL 1598, CSA Standard C22.2, No. 250.0

#### INSTALLATION

- This installation may require more than one person
- Single field wire installation; hardwire to a wall or a switch (120 Vac 60 Hz 1.2 A)
- ½" conduit (%" actual) electrical knockout
- Includes installation hardware with easy installation via French cleat mounting system and back pan design for easy wiring



#### **DIMENSIONS & WEIGHT RANGE**

Width	24", 30", 36"
Height	30", 40", 70"
Depth	1½"
Net Weight	45-75 lb

#### **OPTIONS:**

- Audio: OM Audio or Non-Audio version
- Color temperature: 2700K or 4000K

#### LIGHTING SPECIFICATIONS

<b>Lighting Specs</b>	Mirrors	
Kelvin	2700K, 4000K	
CRI	90+	
Lumens <sup>1</sup>	1250	
Lux <sup>2</sup>	710	
R9 Value	50+	
Foot-candles	66	
Efficacy (LED Source)		
Watts per Foot	8.8	
Lumens per Foot	610	

Lumens per Watt

69

<sup>&</sup>lt;sup>1</sup>Measured on a 24" W x 30" H model <sup>2</sup>Measured at 18" from center of the mirror

# AIO<sub>®</sub> LIGHTED MIRROR





The AiO Collection merges minimalist design with Robern's most innovative features—like  $LUM_{\mbox{\tiny TM}}$  Lighting,  $OM_{\mbox{\tiny 8}}$  Audio technology and integrated USB—to transform your everyday routine into an unexpected experience.


The AiO lighted mirror combines thin-profile minimalist design with flawless functionality and connectivity.

#### TWO COLOR TEMPERATURES NEW



- Warm White LED Lighting—warm, relaxing tones (2700K) replicate indoor light
- Cool White LED Lighting—cool, invigorating tones (4000K) simulate bright daylight









#### **QUALITY OF LIGHT**

- Color rendering index (CRI) offers remarkably accurate color rendering at 90+ CRI, so you can see your truest reflection
- The right light is achieved by a combination of high-lumen output and proper placement in relation to the face and body
  - Eliminates dark shadows
  - Provides bright, even task lighting

#### **LUM LIGHTING**

The capacitive-touch dimming switch controls the LEDs from the mirror itself.

#### **OM AUDIO**

Turn your mirror into a personal audio system.

Unlike traditional speakers that provide unidirectional sound, OM Audio lets your music resonate through the entire mirror, creating a richer, fuller audio experience.

Connect your mobile device using high-fidelity 
Bluetooth® audio to listen to your favorite music tracks.

#### **USB CHARGING PORTS**

Two integrated USB ports conveniently charge your mobile and media devices.



## VITALITY LIGHTED MIRROR

Perfect light is now within reach. The Vitality Lighted Mirror Collection enhances your everyday routine with the highest quality of lighting in its class.

#### FEATURES & BENEFITS

- Choose between warm, relaxing tones (2700K) that replicate indoor lighting or cool, invigorating tones (4000K), which simulate bright daylight
- Remarkably accurate color rendering at 90+ CRI, so you can see your truest reflection
- Light direction and output eliminate dark shadows; provide bright, even task lighting and rich, saturated tone in your reflection
- Dimmable LED task lighting to 1% lets you select the ideal brightness for any task, using a standard residential dimmer that works with your home's existing wiring
- Defogging technology ensures a clear reflection
- Energy-efficient LEDs
- Compatible with most TRIAC/Phase-cut dimmers
- ETL-certified to UL 962, CSA Standard C22.2, No. 12-82

#### INSTALLATION

- This installation may require more than one person
- Power cords installed for easy plug-in installation
- Requires 120 VAC 20 amp GFCI circuit recessed wall outlet
- Dimmer recommendation: C•L dimmers or Caseta wireless from Lutron
- For on/off (no dimmer) operation, a standard wall switch may be substituted in place of the dimmer
- Includes installation hardware with easy installation via French cleat mounting system

#### **DIMENSIONS & WEIGHT RANGE**

Width	24", 30", 36"
Height	30", 40"
Diameter	30", 40"
Depth	13/4"
Net Weight	24-39 lb

#### **OPTIONS**

- Mirror styles: inset rectangle, perimeter rectangle, column rectangle, inset circle, perimeter circle
- Color temperature:
   2700K or 4000K

#### LIGHTING SPECIFICATIONS

Lighting Specs	Mirrors
Kelvin	2700K, 4000K
CRI	90+
Lumens <sup>1</sup>	746 - 1488
Lux <sup>2</sup>	275 - 690
R9 Value	50+
Foot-candles	26 - 64

#### Efficacy (LED Source)

Watts per Foot	3 - 6
Lumens per Foot	170 - 400
Lumens per Watt	68


<sup>&</sup>lt;sup>1</sup>Based on a measurement of a subset of sizes, shapes and lighting styles

<sup>&</sup>lt;sup>2</sup>Measured at 18" from center of the mirror

# VITALITY LIGHTED MIRROR





Perfect light is now within reach. Available in a full assortment of shapes and sizes that fit seamlessly into your design, the Vitality Lighted Mirror Collection combines optimal brightness, accurate color and remarkable clarity, so you can start your day in a better light.











#### WARM AND COOL LIGHTING

Choose between two kelvin ratings to create warm mood lighting or cool, energizing task lighting.

#### **DIMMABLE LIGHTING**

Dimmable lighting lets you select the ideal brightness for any task, using a standard residential dimmer that works with your home's existing wiring.

#### **DEFOGGER**

Defogging technology ensures a clear reflection, so a steamy shower won't slow down your mornings.

#### **EASY INSTALLATION**

French cleat mounting system makes installation effortless. Mounting hardware is included. See installation instructions for more information.

# 30" x 7½" x 21" framed vanity in Matte White with Chrome finish, tip-out drawer and selectable night light in 2700K/4000K color temperature **4 |** Profiles 30" x 15" x 21" framed vanity in Matte White with Chrome finish, full drawer and selectable night light in 2700K/4000K color temperature Room Designer: Kroesser + Strat Design robern.com/profiles

# PROFILES. WALL MIRROR

Put the finishing touches on your ensemble with a Profiles mirror in a coordinating metal finish, and add Profiles lighting to create a stylish and functional getting-ready space. Profiles mirrors are available in portrait orientation but can easily be ganged together, or connected to a Profiles medicine cabinet, to extend their visual impact.

#### FEATURES & BENEFITS

- Create a coordinated ensemble by pairing with Profiles medicine cabinets, Profiles lighting and Profiles vanities
- Modular mirrors can be ganged with Profiles lighting and Profiles medicine cabinets with optional ganging kit
- · Hang in portrait orientation only
- Pair with Profiles medicine cabinets when storage is needed and Profiles lighting to create task lighting in your styling space

#### INSTALLATION

- This installation may require more than one person
- Includes installation hardware with easy installation via French cleat mounting system
- For ganging with Profiles medicine cabinet or Profiles lighting, a mirror ganging kit is needed to ensure flush alignment
- If ganging with Profiles lighting, the existing ganging kit found on one side will need to be removed, and the mirror ganging kit (sold separately) will need to be installed



#### **DIMENSIONS & WEIGHT RANGE**

Width	24", 30", 36"
Height	30", 40"
Depth	3/4", 1"*
Net Weight	12-21 lb

#### **OPTIONS**

· Mirror Ganging Kit

#### **FINISH OPTIONS**



<sup>\*</sup>When ganged with vertical lighting or medicine cabinets



### MAIN LINE, WALL MIRROR

Available in four distinct frame styles and seven metal finishes, Main Line framed mirrors ensure that you're looking your best from all angles.

### FEATURES & BENEFITS

- Available in four uniquely designed frame options: Bryn Mawr<sub>®</sub>, Merion<sub>®</sub>, Penn Valley<sub>®</sub>, Rosemont<sub>®</sub>
- Frame options available in seven metal finishes
- Pair with Main Line sconces for a coordinated look
- Hang in portrait orientation only
- Frame width is 13/4" for Bryn Mawr, 29/16" for Merion, 11/16" for Penn Valley and 13/16" for Rosemont

### INSTALLATION

• Supplied with concealed mounting hardware



### **DIMENSIONS & WEIGHT RANGE**

Width	16", 20", 24"
Height	30", 40"
Depth	15/8″
Net Weight	19-37 lb

### FRAME OPTIONS






PENN VALLEY

ROSEMONT

### **FINISH OPTIONS**





WHITE



### M SERIES WALL MIRROR

Luxury knows no bounds. Extremely versatile, M Series mirrors are available in ten sizes with two edge options and can be paired with cabinets, lights and accessories to create a seamless look.



### FEATURES & BENEFITS

- Available in polished- or bevel-edge
- Hang in portrait orientation only
- Pair with M Series and PL Series cabinets when storage is not needed for the entire configuration

### INSTALLATION

- Supplied with concealed mounting hardware
- When pairing with a cabinet, the cabinet door is  $\frac{1}{8}$ " shorter than the wall mirror. The mirror is designed to match the height of the side kits and gasket
- If installing to have mirror and cabinet flush, a custom backing at roughly 7/8" is needed for the mirror to obtain the flush aesthetic

### **DIMENSIONS & WEIGHT RANGE**

Width	16", 20", 24", 30", 34"
Height	30", 40"
Depth	5/8″
Net Weight	22-52 lb

### **OPTIONS**

 ½" thick clear glass shelf to be mounted under mirror





### VANITIES & TOPS

Selecting the right vanity can make or break your bathroom design and functionality. From the clean, customizable look to the graceful feel of the slow-close drawer, discover a vanity that's the perfect centerpiece for you.

- 42 PROFILES™
- 46 CARTESIAN®
- 50 CURATED CARTESIAN
- 54 BALLETTO<sub>®</sub>
- 58 V14<sub>®</sub>
- 60 ADORN™
- 62 ADORN II
- 64 VANITY TOPS

# **GET THIS LOOK** 1 | Profiles... 30" x 7½" x 21" framed vanity in Beach with Matte Gold finish, tip-out drawer and selectable night light in 2700K/4000K color temperature 2 | Profiles 30" x 15" x 21" framed vanity in Beach with Matte Gold finish, full drawer and selectable night light in 2700K/4000K color temperature 3 | Profiles 24" x 40" x 4" framed cabinet in Matte Gold with electrical outlet, USB charging ports and magnetic storage strip 4 | Profiles 5" x 40" x 45%" framed lighting in Matte Gold with variable temperature (2700K-5600K) Room Designer: Kroesser + Strat Design 42 robern.com/profiles

### PROFILES...

From the eye-catching accents to the ergonomic drawers, the Profiles Vanity Collection is more than just a customizable storage solution—it's an ideal centerpiece for your design. Choose storage options to maximize efficiency in your space, then select the color palette and finishing touches to customize your design.



### FFATURES & BENEFITS

- Create a coordinated ensemble by pairing with Profiles medicine cabinets, Profiles lighting and Profiles mirrors
- Plumbing drawer allows clearance for drain; tip-out drawer (H1) provides a drawer for smaller items, and full drawer allows for maximum storage when plumbing does not interfere
- H1 (7½") vanities include five glass bins for plumbing drawers and four glass bins for full drawers; H2 (15") vanities include one glass bin with plumbing drawer
- Organization kit for H2 (15") provides adjustable drawer dividers for storage right where you need it and prevents items from moving and sliding in the drawer
- Modular vanities can be ganged or stacked to fit a variety of desired heights and widths (ganging kit required)
- Night light option is ETL-certified to UL 2108, CSA Standard C22.2 No. 12
- Electrical outlet accessory is ETL-certified to UL 1363, CSA Standard C22.2 No. 21

### INSTALLATION

- Side kits are sold separately to allow for customization and are available individually or as pairs. You must choose one side kit or alcove kit for every exposed side
- If stacking with a  $7\frac{1}{2}$ " tip-out drawer, the second vanity must be a  $7\frac{1}{2}$ " plumbing drawer, a 15" plumbing drawer or a 15" full drawer, as the first 15" needs plumbing clearance. If using  $7\frac{1}{2}$ " tip-out for undercounter sink installation, slim plumbing drawer insert can be used with a 15" plumbing drawer and still clear pipes

### **DIMENSIONS & WEIGHT RANGE**

Width	12", 24", 30", 36"
Height	7½", 15"
Depth	18", 21"
Net Weight	17-55 lb

### **OPTIONS**

- Metal frame finishes: Polished Nickel, Chrome, Matte Black, Matte Gold
- Decorative glass options: mirror, ten decorative gloss and matte colors
- Night light: integrated LED night light with light bar built into top frame provides soft light to illuminate drawer interior and for way-finding light in selectable 2700 kelvin/4000 kelvin (s)
- Drawer application: choice of split plumbing (not available for 12" W drawer), full drawer or tip-out drawer (7½" H only, not available for 12" W drawer)

- Electric Accessory
- Slim Plumbing and Full Drawer Insert
- Glass Bins
- Hair Styling Organizer
- Glass and Engineered Stone Tops and Porcelain Sink
- Glass Side Kits
- Ganging Kits and Alcove Kits

# PROFILES. VANITY

Choose storage options to maximize efficiency in your space, then select the color palette and finishing touches to customize your design.



Tip-Out Drawer



Plumbing Drawer



Engineered Stone Vanity Tops



Full Drawer



Ganging Kits

11 Decorative Glass Options

Alcove Kits





Integrated Night : Light Options :





### **GET THIS LOOK**

1 | Cartesian  $_{\circ}$  24"  $\times$  7½"  $\times$  21" vanity in White with full drawer 2 | Cartesian 24"  $\times$  15"  $\times$  21" vanity in Matte White with plumbing drawer 3 | Cartesian 24"  $\times$  15"  $\times$  21" vanity in Matte White with full drawer 4 | M Series 20"  $\times$  40"  $\times$  4" medicine cabinet with electric 5 | M Series 16"  $\times$  40"  $\times$  4" medicine cabinet with electric 6 | InLine 3½"  $\times$  40"  $\times$  4%" vertical lighting with variable temperature (3000K-4000K)

Room Designer: John Lum Architecture

### CARTESIAN

Meet the world's most accommodating vanity. Like the mathematical system that inspired its name, the Robern® Cartesian wall-mount vanity offers infinite possibilities for every dimension in your design. Customizable configurations ensure storage that perfectly suits your needs.



### FEATURES & BENEFITS

- Offered in limitless designs, these vanities are built to fit your preference and storage needs
- Plumbing drawer allows clearance for drain; tip-out drawer (H1) provides a drawer for smaller items, and full drawer allows optimal storage solutions
- H1 (7½") vanities include five glass bins for plumbing drawers and four glass bins for full drawers; H2 (15") vanities include one glass bin with plumbing drawer
- Organization kit for H2 (15") provides adjustable drawer dividers for storage right where you need it and prevents items from moving and sliding in the drawer
- Modular vanities can be ganged or stacked
- Night light option is ETL-certified to UL 2108, CSA Standard C22.2 No. 12

### INSTALLATION

- Within a column, all vanities must be the same width. Ganging kit is required for each column connection point and is selected based on the connection height of the cabinets. Each ganging kit is by  $7\frac{1}{2}$ " increments (H1 =  $7\frac{1}{2}$ ", H2 = 15", H3 =  $22\frac{1}{2}$ ", H4 = 30")
- Side kits are sold separately to allow for customization and are available individually or as pairs. You must choose one side kit or alcove kit for every exposed side
- If stacking with a  $7\frac{1}{2}$ " tip-out drawer, the second vanity must be a  $7\frac{1}{2}$ " plumbing drawer, a 15" plumbing drawer or a 15" full drawer, as the first 15" needs plumbing clearance. If using  $7\frac{1}{2}$ " tip-out for undercounter sink installation, slim plumbing drawer insert can be used with a 15" plumbing drawer and still clear pipes

### **DIMENSIONS & WEIGHT RANGE**

Width	12", 24", 30", 36"
Height	7½", 15"
Depth	18", 21"
Net Weight	25-97 lb

### **OPTIONS**

- Decorative glass options: mirror,
   12 decorative gloss and matte colors
- Night light: integrated LED night light with light bar built into top frame provides soft light to illuminate drawer interior and for way-finding light in either selectable 2700 kelvin/4000 kelvin (s) or 5000 kelvin (l)
- Drawer application: choice of split plumbing (not available for 12" W drawer), full drawer or tip-out drawer (7½" H only, not available for 12" W drawer)

- Electric Accessory
- Slim Plumbing and Full Drawer Insert
- Glass Bins
- · Hair Styling Organizer
- Glass and Engineered Stone Tops and Porcelain Sink
- Glass Side Kits
- Ganging Kits and Alcove Kits

# CARTESIAN. VANITY

Choose storage options to maximize efficiency in your space, then select the color palette and finishing touches to customize your design.









### CURATED CARTESIAN® VANITY

Take the guesswork out of vanity design. The Robern® Curated Cartesian Vanity Collection streamlines the decision-making process with a handpicked selection of vanities to ensure a flawless fit that complements any design.



### FFATURES & BENEFITS

- Fully preconfigured vanity
- Glass finishes and engineered stone create a visually stunning product that's durable enough to stand the test of time
- Includes Robern ceramic lavatory and proprietary Robern mounting brackets
- 7½" vanities include five glass bins for plumbing drawers and four glass bins for full drawers; 15" vanities include one glass bin with plumbing drawer
- Organization kit for (15") provides adjustable drawer dividers for storage right where you need it and prevents items from moving and sliding in the drawer
- Vanity top with 8" widespread faucet holes
- Night light option is ETL-certified to UL 2108, CSA Standard C22.2 No. 12
- Electrical outlet accessory is ETL-certified to UL 1363, CSA Standard C22.2 No. 21

### INSTALL ATION

- Includes installation hardware and silicone
- Special site preparation is required. Wall bracing and Robern-supplied hardware are recommended
- The plumbing must be roughed-in to the plumbing cutout area
  of the vanity. Refer to the sink rough-in and the vanity rough-in
  for proper placement. The water supply and drain lines must be
  installed before installing the vanity

### **DIMENSIONS & WEIGHT RANGE**

Width	24", 30", 36"
Height	15¾", 30¾"
Depth	18", 21"
Net Weight	100-205 lb

### **OPTIONS**

- Vanity styles: single-drawer
   (plumbing drawer), two-drawer
   (plumbing drawer, full drawer),
   three-drawer (tip-out drawer,
   plumbing drawer, full drawer)
- Decorative options:
  - 1. White Glass, Stone Gray Top
  - 2. Tinted Gray Mirror Glass, Lyra Top
  - 3. Matte Gray Glass, Quartz White Top
- Night light: integrated LED night light with light bar built into top frame (top drawer only) provides soft light to illuminate drawer interior and for way-finding light in either selectable 2700 kelvin/4000 kelvin (s) or 5000 kelvin (t)

- Slim Full Drawer Insert
- Electric Accessory
- Glass Bins
- Accessory Night Light
- Hair Styling Organizer

### CURATED CARTESIAN.








Take the guesswork out of vanity design. The Robern® Curated Cartesian Vanity Collection streamlines the design-making process with a handpicked selection of vanities designed to ensure that every piece—vanity, top and sink—will fit together flawlessly and complement any design.

Simply choose from three popular sizes, three stunning color combinations and an optional night light to create a personalized vanity that transforms the everyday routine.









### **SUPERIOR MATERIALS**

Glass finishes and engineered stone create a visually stunning product that's durable enough to stand the test of time.

### STANDOUT FEATURES

Features such as in-drawer electric, styling tool storage and glass bins add the finishing touches.

### **SEAMLESS FUNCTIONALITY**

Spacious drawers and tip-out storage options eliminate clutter and make the daily routine effortless.

### **NIGHT LIGHT**

An optional LED night light elevates the contemporary design.



### BALLETTO NANITY

A distinctive design with hidden side storage and a minimal, space-saving design, the Balletto vanity is the perfect combination of style and convenience.



### FFATURES & BENEFITS

- Console vanity
- Hidden left- and right-hidden side tip-out drawers provide additional storage to house hand towels, tissues, waste, magazines and small items for convenience while minimizing space
- Plumbing drawer allows clearance for drain; tip-out drawer (H1) provides a drawer for smaller items
- H1 ( $7\frac{1}{2}$ ") vanities include five glass bins for plumbing drawers; H2 (15") vanities include one glass bin with plumbing drawer
- Organization kit for H2 (15") provides adjustable drawer dividers for storage right where you need it and prevents items from moving and sliding in the drawer
- Electric accessory: three plugs and a switch that turns off power to the unit to keep appliances safely plugged in.
   Installed within vanity drawer; not recommended to be used in combination with slim drawer insert
- Side stop: for use with 15" H vanity, reduces the distance the side storage drawer can open from  $8\frac{3}{4}$ " to  $5\frac{1}{8}$ "
- Night light option is ETL-certified to UL 2108, CSA Standard C22.2 No. 12

### INSTALLATION

- With a 7½" H vanity, a tip-out drawer must be used with an undercounter sink
- Slim plumbing drawer insert must be used with an abovecounter sink installation; only available for 15" H vanities

### **DIMENSIONS & WEIGHT RANGE**

Width	30", 36", 42"
Height	7½", 15"
Depth	21"
Net Weight	52-117 lb

### **OPTIONS**

- Drawer application: plumbing drawer or front tip-out—H1 only
- Leg finish options: Chrome,
   Brushed Nickel and Brushed Black
- Decorative glass options: Mirror,
   12 decorative gloss and matte finishes
- Night light: integrated LED night light with light bar built into top frame (top drawer only) provides soft light to illuminate drawer interior and for way-finding light in either selectable 2700 kelvin/4000 kelvin or 5000 kelvin
- Side storage options: empty, articulating, waste, literature, cotton

- Electric Accessory
- Slim Plumbing Drawer Insert
- Glass Bins
- Hair Styling Organizer
- Glass and Engineered Stone Tops and Porcelain Sink

# BALLETTO<sub>®</sub>



### **NIGHT LIGHT**

The night light provides a soft light that illuminates the drawer interior to help locate items and provides way-finding light in the middle of the night.

### **LEG FINISH OPTIONS**





BRUSHED NICKEL (71)





CHROME (76)









### **HIDDEN STORAGE OPTIONS**

Your vanity comes with empty side storage that works well for storing large items. To personalize your storage, you can easily install additional side storage options. Hidden side storage options house hand towels, tissues, waste, magazines and small items to provide a level of convenience while minimizing space. Bathroom design does not get more luxe than this.





Designed to mount horizontally or stack vertically, the V14 vanity lets you create a unique layout with smartly designed storage space.



### FFATURES & BENEFITS

- Choose between slow-close and push-to-open drawers, both providing long-lasting effortless operation
- Plumbing drawer allows clearance for drain and full drawer allows optimal storage solutions
- Vanities include five glass bins for plumbing drawers and four glass bins for full drawers
- Organization kit provides adjustable drawer dividers for storage right where you need it and prevents items from moving and sliding in the drawer
- Vanities are modular and can be ganged with other V14 and Adorn, vanities to fit a variety of desired widths
- Electric accessory: three plugs and a switch that turns off power to the unit to keep appliances safely plugged in. Installed within vanity drawer; not recommended in combination with slim drawer insert
- Night light option is ETL-certified to UL 2108, CSA Standard C22.2 No. 12

### INSTALLATION

- Full drawer units are intended for ganging and stacking and are not designed to accept a sink
- Included side kit adds ½" to each side, ¼" to overall width of vanity (does not apply to 12" W vanities)
- Hair styling organizer fits all vanity drawers except 24" plumbing drawer; cannot be used in combination with slim drawer insert
- Modular units require a ganging kit to ensure proper space and drawer functionality; hardware required when stacking two or more wall hung vanities

### **DIMENSIONS & WEIGHT RANGE**

Width	12", 24", 30", 36", 48", 60"
Height	14"
Depth	21"
Net Weight	30-157 lb

### **OPTIONS**

- Decorative glass options: Mirror,
   12 decorative gloss and matte finishes,
   3 Digital Wood, patterns
- Drawer application: full drawer or plumbing drawer
- Drawer type: push-to-open or slow-close
- Night light: integrated LED night light in 5000K; light bar built into top frame provides drawer illumination and way-finding light

- Toilet Paper Holder
- Hair Styling Organizer
- Slim Plumbing and Full Drawer Insert
- In-Drawer Electric Accessory
- Ganging Kit
- Stacking Kit
- Glass and Engineered Stone Tops and Porcelain Sink





The modular design of the Adorn vanity redefines style and customization. The vanity comes with an array of decorative options and can be ganged horizontally for a more seamless look.

### FFATURES & BENEFITS

- Choose between slow-close and push-to-open drawers, both providing long-lasting effortless operation
- Integrated towel bar with clean, modern design, which puts towel conveniently close at hand; available for left side, right side or both
- · Vanities include five glass bins for plumbing drawers
- Organization kit provides adjustable drawer dividers for storage right where you need it and prevents items from moving and sliding in the drawer
- Vanities are modular and can be ganged with  $V14_{\tiny \circledcirc}$  vanities
- Electric accessory: three plugs and a switch that turns off power to the unit to keep appliances safely plugged in.
   Installed within vanity drawer; not recommended to be used in combination with slim drawer insert
- Night light option is ETL-certified to UL 2108, CSA Standard C22.2 No. 12

### INSTALLATION

- Included side kit adds %" to each side, %" to overall width of vanity
- Slow-close drawer features an ergonomical integrated handle in Brushed Aluminum to coordinate with the Brushed Aluminum trim; handle adds 1" to the depth of the vanity
- Hair styling organizer fits all vanity drawers except 24" plumbing drawer; cannot be used in combination with slim drawer insert
- Slim plumbing drawer insert must be used with an abovecounter sink installation; full drawer version can be used in bottom full storage drawer



### **DIMENSIONS & WEIGHT RANGE**

Width	24", 30", 36"
Height	34¾"
Depth	21"
Net Weight	80-112 lb

### **OPTIONS**

- Decorative glass options: Mirror,
   12 decorative gloss and matte finishes,
   3 Digital Wood<sub>®</sub> patterns
- Drawer type: push-to-open or slow-close
- Towel bar: none, left side, right side, both sides
- Night light: integrated LED night light in 5000K; light bar built into top frame provides drawer illumination and way-finding light

- Toilet Paper Holder
- Hair Styling Organizer
- Slim Plumbing Drawer Insert
- In-Drawer Electric Accessory
- Ganging Kit
- Glass and Engineered Stone Tops and Porcelain Sink



### ADORN II

Stylish and convenient, the Adorn II vanity is a two-drawer freestanding solution that comes in a variety of finishes and gives you ample space for all of your belongings.



### FEATURES & BENEFITS

- Two-drawer configuration; top drawer features plumbing clearance and the bottom drawer provides a full storage drawer
- Choose between slow-close and push-to-open drawers, both providing long-lasting effortless operation
- · Vanities include one glass bin for a plumbing drawer
- Organization kit provides adjustable drawer dividers for storage right where you need it and prevents items from moving and sliding in the drawer
- Electric accessory: Three plugs and a switch that turns off power to the unit to keep appliances safely plugged in. Installed within vanity drawer; not recommended to be used in combination with slim drawer insert
- Night light option is ETL-certified to UL 2108, CSA Standard C22.2 No. 12

### INSTALLATION

- Included side kit adds %" to each side, %" to overall width of vanity
- Slow-close drawer features an ergonomical integrated handle in Brushed Aluminum to coordinate with Brushed Aluminum trim; handle adds 1" to the depth of the vanity
- Hair styling organizer fits all vanity drawers except 24" plumbing drawer; cannot be used in combination with slim drawer insert
- Slim plumbing drawer insert must be used with an abovecounter sink installation; full drawer version can be used in bottom full storage drawer

### **DIMENSIONS & WEIGHT RANGE**

Width	24", 30", 36"
Height	34¾"
Depth	21"
Net Weight	70-205 lb

### **OPTIONS**

- Decorative glass options: Mirror,
   12 decorative gloss and matte finishes,
   3 Digital Wood<sub>®</sub> patterns
- Drawer type: push-to-open or slow-close
- Night light: integrated LED night light (L) in 5000K; light bar built into top frame provides drawer illumination and way-finding light

- Hair Styling Organizer
- Slim Plumbing Drawer Insert
- Slim Full Drawer Insert
- In-Drawer Electric Accessory
- Glass and Engineered Stone Tops and Porcelain Sink



### VANITY TOPS

Pairing your vanity and top shouldn't be a guessing game. You should be confident in knowing that both pieces will complement each other perfectly. Robern's expanded vanity top program is a one-stop shop for all your vanity and top needs. Select from an array of precut sizes, materials and colors to make specification easy.



### FEATURES & BENEFITS

- 280 options, 16 cut patterns, 6 colors and 2 materials, for a one-stop shop experience that streamlines your selection process
- Stunning glass top features rectangular integrated sink, without overflow, available in White
- Striking engineered stone tops feature a white rectangular sink, with overflow, available in White Zeus Extreme, Quartz White, Lyra, Stone Gray and Lava Black

### INSTALLATION

• Includes installation hardware and a sink

### **DIMENSIONS & WEIGHT RANGE**

Width	13", 25", 31", 37", 43", 49", 61", 73"
Height	19", 22"
Thickness	<sup>19</sup> / <sub>32</sub> " - glass <sup>3</sup> / <sub>4</sub> " - engineered stone

### **OPTIONS**

- Vanity styles: dry top, center sink, left offset sink, right offset sink, double sink, triple sink
- Color options: White, Quartz White,
   White Zeus Extreme, Lyra, Stone Gray,
   Lava Black
- Faucet drillings: single- or three-hole
   8" widespread

### VANITY TOPS SELECTION GUIDE

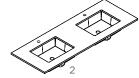
A curated collection of stone and glass vanity tops is offered in a full range of colors and precut sizes for a precise fit with your Robern® vanity or sink.

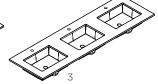
CONFIGURATION OPTIONS FOR ANY ROBERN VANITY

NUMBER OF SINKS



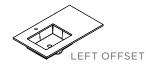






SINK LOCATION







FAUCET HOLE DRILLING





### ENGINEERED STONE COLORS



WHITE ZEUS EXTREME\*



QUARTZ WHITE (WHITE STORM\*)

GLASS COLORS



WHITE



STONE GRAY (EXPO GREY\*)


LYRA\*



LAVA BLACK (TEBAS BLACK\*)



\* THE SILESTONE NAME FOR THIS COLOR.







### MEDICINE CABINETS

In your bathroom, space can be hard to come by, and accessories are plentiful. Robern® medicine cabinets provide a stylish solution to meet all your storage needs. Personalize your medicine cabinet space by ganging modular designs and adding electrical outlets, night lights, interior lighting and organizational accessories.

- 70 PROFILES™
- 74 AIO<sub>®</sub>
- 78 UPLIFT®
- 82 M SERIES
- 86 PL SERIES
- 88 R<sup>3</sup><sub>®</sub> SERIES
- 90 MAIN LINE™



### **GET THIS LOOK**

1 | Profiles... 24" x 40" x 4" framed medicine cabinet in Matte Black with electrical outlets, USB charging ports and magnetic storage strip 2 | Profiles 5" x 40" x 45%" framed lighting in Matte Black with variable temperature (2700K-5600K) 3 | Profiles 30" x 7½" x 21" framed vanity in Tinted Gray mirror with Matte Black finish, tipout drawer and selectable night light in 2700K/4000K color temperature 4 | Profiles 30" x 15" x 21" framed vanity in Tinted Gray Mirror with Matte Black finish, full drawer and selectable night light in 2700K/4000K color temperature

Room Designer: Kroesser + Strat Design

### PROFILES, MEDICINE CABINET

The bold metal frame makes a stunning first impression, while the clever storage solutions within—like integrated outlets, USB charging ports and a magnetic tool holder—create a lasting impact. Profiles medicine cabinets are gangable and can be easily combined to create additional storage space. If the extra space isn't necessary, pair with Profiles mirrors or Profiles lighting to achieve the perfect look.



### FFATURES & BENEFITS

- Create a coordinated ensemble by pairing with Profiles lighting, Profiles mirrors and Profiles vanities
- Modular cabinets can be ganged with Profiles lighting and Profiles mirrors with optional ganging kit
- Electrical option includes two USB charging ports and one 15A, 120 VAC outlets (2 plugs)
- Includes magnetic tool holder (except 12" W electric options)
- Pair with Profiles mirror when storage is not needed and Profiles lighting to create task lighting in your styling space
- ETL-certified to UL 962, CSA Standard C22.2 No. 68

### INSTALLATION

- Recessed, semirecessed or surface-mount installation (6" deep cabinets can be semirecessed by 4")
- Cabinets include hardware for recessed installation. Surfacemount and semirecessed installations require the purchase of a kit which includes the side kit as well as mounting hardware
- Recessed cabinets project  $^{15}\!\!/_{16}"$  from wall and must be recessed no less than  $3^{3}\!\!/_{4}"$  deep
- For ganging with Profiles lighting or Profiles mirrors, a ganging kit is needed to ensure flush alignment
- Optional MGKIT includes hardware to gang both sides of a cabinet. For example, three cabinets or two cabinets and three lights can be ganged together from one MGKIT

### **DIMENSIONS & WEIGHT RANGE**

Width	12", 16", 20", 24"
Height	30", 40"
Depth	4", 6"; 4½6" surface-mount; ½6" when recessed
Net Weight	18-43 lb

### **OPTIONS**

- Metal frame finishes: Polished Nickel, Chrome, Matte Black, Matte Gold
- Electrical packages: non-electric, electric
- Hinge options: reversible/non-handed, left or right hinge

- Safety-Lock Box
- Push-to-Open Kit
- Glass Bins
- Surface-Mount Kit
- Pull-Out Magnifying Mirror
- Swing-Out Magnifying Mirror
- Razor/Phone Holder
- 3" Accessory Tray
- 5" Accessory Tray
- Ganging Kits
- Stacking Kit
- Bottom Kit

## PROFILES, MEDICINE CABINET

### CHOOSE YOUR SIZE

30 INCHES HIGH









12" × 30"

16" × 30"

20" × 30"

24" × 30"











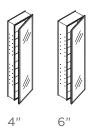
12" × 40"

16" × 40"

20" × 40"

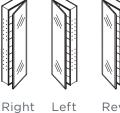
24" × 40"

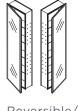
### CHOOSE YOUR DEPTH





### HINGE LOCATION





Reversible/ Non-Handed

ELECTRIC OPTION











- A Choose from Matte Gold, Matte Black, Polished Nickel and Chrome accents to create a fully coordinated ensemble that complements the surrounding decor—but never blends into the background.
- **C** Create a full styling space solution that brings your vision to life with seamless functionality and superior Robern craftsmanship.
- **B** With a wide array of available sizes and finishing options, the Profiles Collection offers a modular solution that seamlessly fits together to meet the unique needs of any space.
- **D** Thoughtful features like tunable task lighting, tip-out drawers, intuitive lighting controls and integrated outlets elevate the everyday routine.





Meet the cabinet with everything. A combination of innovation and convenience, AiO cabinets provide a solution for all your styling needs. Use Bluetooth® connectivity to listen to your favorite music, control task lighting with a dimmer, charge your mobile devices with integrated USB ports and more.



#### FFATURES & BENEFITS

- OM<sub>®</sub> Audio: built-in speakers with *Bluetooth* connectivity supports most Android and iOS devices. Volume controlled by device
- LUM™ Lighting: integrated dimmable LED lights and one-touch lighting control with capacitive-touch switch built into the mirror
- Choose between warm, relaxing tones (2700K) that replicate indoor lighting or cool, invigorating tones (4000K), which simulate bright daylight
- Remarkably accurate color rendering at 90+ CRI, so you can see your truest reflection
- Light direction and output eliminates dark shadows, provides bright, even task lighting and rich, saturated tone in your reflection
- Dimmable LED task lighting lets you select the ideal brightness for any task
- · Interior illumination with LED lighting built into the cabinet door
- Includes magnetic tool holder for small tools like tweezers and scissors
- Includes two USB charging ports and one 15A, 120 VAC outlets (2 plugs) for single-door and four 120 VAC outlets (4 plugs) for two-door
- Includes compact adjustable magnifying mirror (CAMM) with 5x magnification that sits on the magnetic strip in your cabinet or along the inside of the door so you can see yourself close-up
- ETL-certified to UL 962, CSA Standard C22.2 No. 68
- Options include safety lock box, entice magnification mirror, magnification mirrors, glass bins, razor/phone holder, accessory tray, surface-mount kit and ganging kit

#### DIMENSIONS & WEIGHT RANGE

Width	24", 30", 36"
Height	30", 40"
Depth	45%"
Net Weight	41-70 lb

#### **OPTIONS**

- Door style: single door or two door
- OM Audio or nonaudio version
- Color temperature: 2700K or 4000K
- Hinge side: left or right

#### LIGHTING SPECIFICATIONS

Lighting Specs	Mirrors
Kelvin	2700K, 4000K
CRI	90+
Lumens <sup>1</sup>	1250
Lux <sup>2</sup>	710
R9 Value	50+
Foot-candles	66
Efficacy (LED Source	`

#### Efficacy (LED Source)

Watts per Foot	8.8	
Lumens per Foot	610	
Lumens per Watt	69	

75

<sup>&</sup>lt;sup>1</sup>Measured on a 24" W x 30" H model <sup>2</sup>Measured at 18" from center of the mirror

# AIO. LIGHTED MEDICINE CABINET





The AiO Collection merges minimalist design with Robern's most innovative features—like LUM<sub>™</sub> Lighting, OM<sub>®</sub> Audio technology, magnetic storage and integrated USB and electrical outlets—to transform your everyday routine into an unexpected experience.


AiO lighted medicine cabinets merge sleek design with state-of-the-art features to enhance your routine.

#### TWO COLOR TEMPERATURES NEW



- Warm White LED Lighting—warm, relaxing tones (2700K) replicate indoor light
- Cool White LED Lighting—cool, invigorating tones (4000K) simulate bright daylight









#### **QUALITY OF LIGHT**

- Color rendering index (CRI) offers remarkably accurate color rendering at 90+ CRI, so you can see your truest reflection
- The right light is achieved by a combination of high-lumen output and proper placement in relation to the face and body
  - Eliminates dark shadows
  - Provides bright, even task lighting

#### **LUM LIGHTING**

The capacitive-touch dimming switch controls the LEDs from the mirror itself.

#### **OM AUDIO**

Turn your mirror into a personal audio system. Unlike traditional speakers that provide unidirectional sound, OM Audio technology lets your music resonate through the entire mirror, creating a richer, fuller audio experience. Connect your mobile device using *Bluetooth*® wireless technology to listen to your favorite music tracks.


#### **ELECTRICAL OUTLETS & USB**

Power when and where you need it most, with the added benefit of integrated USB ports to conveniently charge your mobile and media devices.



# UPLIFT. MEDICINE CABINET

Designed to add a "wow factor" in your bathroom, the Uplift medicine cabinet has a door that slides straight up rather than swinging out. Along with its unexpected design, the Uplift cabinet offers a number of premium features including integrated electrical outlets, a night light and defogger.



#### **FEATURES & BENEFITS**

- Unique vertically opening, no-swing door allows for unobstructed installations
- Position-hold door-opening mechanism lets you open the door as low or as high as you need
- Aluminum handle for effortless two-finger lifting
- Meets ADA requirements for door opening force for sliding doors
- Installed as a single unit or ganged together for a multiple cabinet installation
- · Auto-on high-power, low-wattage LED interior lighting
- 2725 cubic inches (44,655 cc) storage capacity for a 30" cabinet with split compartment for maximum flexibility
- Discreet wiring enclosure for clutter-free cable management
- Electrical column with six 1500 W, 120 VAC, 15A power outlets
- ETL-certified to UL 962, CSA Standard C22.2 No. 68

#### INSTALLATION

- Recessed, semirecessed or surface-mount installation
- Cabinets include hardware for recessed installation
- Aluminum top and bottom kit for surface-mount installations is required when top or bottom is visible

#### **DIMENSIONS & WEIGHT RANGE**

Width	30", 36", 48"
Height	27"
Depth	6"
Net Weight	80-100 lb

#### **OPTIONS**

 Electrical packages: electric or electric, night light and defogger

- Uplift Organizer Shelf
- TV Mount
- Pull-Out Magnifying Mirror
- Glass Bins
- Surface-Mount Kits
- Semirecessed Kits
- Top and Bottom Kits
- Ganging Kit

# UPLIFT MEDICINE CABINET





#### **NIGHT LIGHT**

The night light provides a soft light to help locate items in the middle of the night and provides way-finding light.

#### MIRROR DEFOGGER

The mirror defogger allows mirror use even in a humid environment. A LED indicator light lets you know that the defogger is turned on.





#### **ORGANIZER SHELF**

Flexible grooming trays and bins in three different sizes allow you to customize your storage space to organize such items as cosmetics, tweezers, nailcare items, combs, first-aid supplies and medicines.

#### **MAGNIFYING MIRROR**

Use the pull-out magnifying mirror (POMM) to perform detailed tasks like tweezing while creating less ergonomic stress. This mirror magnifies at 3x and retracts neatly into the cabinet.



#### **GET THIS LOOK**

1 | M Series 20" x 40" x 4" medicine cabinet with electric 2 | M Series 16" x 40" x 4" medicine cabinet with electric 3 | InLine  $3\frac{1}{2}$ " x 40" x 4%" vertical lighting with variable temperature (3000K-4000K) 4 | Cartesian 24" x  $7\frac{1}{2}$ " x 21" vanity in White with full drawer

**5** | Cartesian 24" x 15" x 21" vanity in Matte White with plumbing drawer **6** | Cartesian 24" x 15" x 21" vanity in Matte White with full drawer

Room Designer: John Lum Architecture

### M SERIES MEDICINE CABINET

Introducing the most diverse cabinet line in the market. Marrying a luxurious medicine cabinet design with enhanced experiences, the M Series Collection is rich with possibilities for technology, style and storage.

#### FEATURES & BENEFITS

- Most feature-rich cabinet on the market
- Flat top available in 3/4" bevel- or polished-edge mirror door
- Arch top in 3/4" bevel-edge mirror door
- Sensor-controlled interior LED light (E2, E4)
- Programmable night light (E4)
- Built-in mirror defogger prevents steaming. Turn on with a push of a button and built with a 45-minute timer (E4)
- Electrical option includes one USB charging port and one 15A, 120 VAC outlets (2 plugs)
- 8" deep, 70" H cabinets include chrome wire basket
- Includes magnetic tool holder (except 12" W electric options), razor/phone holder and three-tier tray
- ETL-certified to UL 962, CSA Standard C22.2 No. 68

#### INSTALLATION

- Recessed, semirecessed or surface-mount installation
   (6" and 8" deep cabinets can be semirecessed by 4")
- Cabinets include hardware for recessed installation. Surfacemount and semirecessed installations require the purchase of a kit which includes the side kit as well as mounting hardware
- Recessed cabinets project %" from wall and must be recessed no less than 334"
- When ganging two or more 70" H full-length cabinets, the use of a MHANDLEKIT or MPUSHKIT on one cabinet is required
- MGKIT includes hardware to gang both sides of a cabinet. As a result, three cabinets can be ganged together from one MGKIT



#### **DIMENSIONS & WEIGHT RANGE**

Width	12", 16", 20", 24"
Height	30", 40", 70"
Depth	4", 6", 8"
Net Weight	26-165 lb

#### **OPTIONS**

- Cabinet styles: flat top, arch top, full length
- Edge type: polished edge or bevel edge for flat top. Arch top is bevel edge only
- Hinge options: left or right hinge
- Electrical packages: non-electric, electric (E2) or electric, night light and defogger (E4)
- Decorative glass options: mirror,
   12 decorative gloss and matte finishes

- Entice, Magnification Mirror
- Safety Lock Box
- Handle Kits
- Glass Bins
- Pull-Out Magnifying Mirror
- Swing-Out Magnifying Mirror
- Razor/Phone Holder
- Accessory Trays
- Surface-Mount Kits
- Ganging Kit
- Stacking Kit
- Bottom Kit

### M SERIES MEDICINE CABINET



#### INTEGRATED ELECTRICITY AND USB

Power frequently used items such as electric razors, toothbrushes and hair dryers using one of two outlets mounted inside the cabinet. The USB port charges your mobile device nearby.

#### PROGRAMMABLE NIGHT LIGHT

Program the external LED to automatically provide nighttime illumination in 12-hour increments.

#### MIRROR DEFOGGER

Prevent steamy reflections with a timerenabled electronic defogger. The illuminated, door-mounted on/off switch allows for one-touch control.



#### **MAGNETIC ORGANIZATION**

Keep small metal implements neatly arranged and close at hand on the self-mounted magnetic strip. Included with all cabinets, except for 12" width electric model.

#### **ORGANIZATION SHELVES**

A dedicated razor holder and adjustable shelves house small items such as eyeglasses, contact lens cases and cosmetics.



### PL SERIES MEDICINE CABINET

Affordable yet luxurious, PL Series cabinets offer reliable performance and enduring visual appeal. With their modular versatility, these cabinets can be ganged or stacked to meet the needs of your space.

#### FEATURES & BENEFITS

- Door styles: flat and arch
- 3/4" bevel- or polished-edge mirror door
- Interior options: White, Black or Classic Gray
- Cabinets can be ganged horizontally or vertically, offering semicustom configurations
- · Pair with vertical lighting for a coordinated look
- ETL-certified to UL 962, CSA Standard C22.2 No. 68

#### INSTALLATION

- Recessed or surface-mount installation
- Cabinets include hardware for recessed installation.
   Surface-mount installations require the purchase of a surface-mount kit which includes the side kit as well as mounting hardware
- Recessed cabinets project <sup>7</sup>/<sub>8</sub>" from wall and must be recessed no less than 3<sup>3</sup>/<sub>4</sub>" deep
- Reversible/non-handed flat top cabinets can be installed with left or right opening. Left or right = hinge side when facing cabinet
- Safety lock box cannot be used with three-door cabinets

#### **DIMENSIONS & WEIGHT RANGE**

Width	16", 20", 24", 30", 36"
Height	30", 40"
Depth	4"
Net Weight	29.5-66.5 lb

#### **OPTIONS**

- · Cabinet style: flat or arch top
- Edge type: polished edge or bevel edge for flat top. Arch top is bevel edge only
- Hinge options: reversible/non-handed, left or right hinge
- Electrical packages: non-electric, electric
- Interior color options: White, Black or Classic Gray

- Safety Lock Box
- Swing-Out Magnifying Mirror
- Pull-Out Magnifying Mirror
- Handle Kits
- Glass Bins
- Ganging Kit
- Surface-Mount Kits
- Stacking Kit
- Bottom Kit



### R<sup>3</sup> SERIES MEDICINE CABINET

Revitalize your bathroom with R<sup>3</sup> medicine cabinets. Designed to quickly and seamlessly replace old medicine cabinets, R<sup>3</sup> cabinets are an easy upgrade that will elevate your grooming experience and provide convenient bathroom storage.

#### FEATURES & BENEFITS

- Ideal for remodeling: features 1" (25 mm) flange to hide gaps, paint lines or any wall imperfections
- · Slow-close functionality
- Clean interior due to cantilever glass shelving that move at ½" increments
- Thin door and off-set hinge allow for more storage than any cabinet of similar size
- Three mirror design—rear of cabinet and both sides of door
- 108-degree in-set adjustable hinge system
- Low-profile laminated door design

#### INSTALLATION

- · Recessed or surface-mount installation
- Cabinets include hardware for recessed installation.
   Surface-mount installations require the purchase of a surface-mount kit which includes the side kit as well as mounting hardware.
- Reversible/non-handed cabinets can be installed with left or right opening. Left or Right = hinge side when facing cabinet
- Recessed cabinets project 1" from wall

#### **DIMENSIONS & WEIGHT RANGE**

Width	16", 20", 24"
Height	20", 26", 36"
Depth	43/4"
Net Weight	15-40 lb

#### **OPTIONS**

• Edge type: polished or bevel edge

- Glass Bins
- · Surface-Mount Kits



## MAIN LINE, MEDICINE CABINET

With four framed options, seven metal finishes and a variety of size options, Main Line cabinets are versatile enough to enhance any design approach.

#### FEATURES & BENEFITS

- Available in four uniquely designed frame options: Bryn Mawr, Merion, Penn Valley, Rosemont
- Frame options available in seven metal finishes
- Electrical option includes one 15A, 120 VAC outlet (two plugs)
- Pair with Main Line sconces for a coordinated look
- ETL-certified to UL 962, CSA Standard C22,2 No. 68

#### INSTALLATION

- Recessed, semirecessed or surface-mount installation (6"-deep cabinets can be semirecessed by 4")
- Cabinets include hardware for recessed installation.
   Surface-mount and semirecessed installations require the purchase of a kit which includes the side kit as well as mounting hardware
- Reversible/non-handed cabinets can be installed with left or right opening. Left or right = hinge side when facing cabinet
- Frame width is  $1\frac{3}{4}$ " for Bryn Mawr,  $2\frac{9}{16}$ " for Merion,  $1\frac{1}{16}$ " for Penn Valley and  $\frac{13}{16}$ " for Rosemont
- Recessed cabinets project 1½" for Bryn Mawr, 1½6" for Merion, 1½" for Penn Valley, 1¾" for Rosemont and must be recessed no less than 3¾" deep for 4" D cabinets
- Adjustable shelving at 2" increments: three shelves for 30" H, four shelves for 40" H
- 1/4" thick adjustable clear glass shelves
- Electrical option cabinet: standard knock out for ½" cable connector, wired internally, front access service ability



#### **DIMENSIONS & WEIGHT RANGE**


Width	16", 20", 24"
Height	30", 40"
Depth	4", 6"
Net Weight	36-60.8 lb

#### **OPTIONS**

- Cabinet style: Bryn Mawr, Merion,
   Penn Valley, Rosemont
- Finish options: seven metal finishes
- Hinge options: Reversible/ non-handed, left or right hinge
- Electrical packages: non-electric, electric

- Glass Bins
- Safety Lock Box
- Swing-Out Magnifying Mirror
- Pull-Out Magnifying Mirror
- Push-to-Open Kit
- Surface-Mount Kits
- · Semirecessed Kits
- Bottom Kit

# MAIN LINE, MEDICINE CABINET



#### FRAME OPTIONS

Bryn Mawr Frame Style
These cabinets feature a wide bevel reminiscent of a gallery frame.

#### **Rosemont Frame Style**

These cabinets feature a slim, multilayered bevel frame adding depth to any design.

#### Merion Frame Style

These cabinets are inspired by the sleek sophistication of the 1930s with clean lines, which lend an air of chic refinement.

#### Penn Valley Frame Style

These cabinets capture the transitional element by offering clean design and bevel to bring dimension to your room.



#### **ELECTRICAL OUTLET**

In-cabinet outlet provides 120-volt power for items such as electric razors and toothbrushes. Electrical option includes one 15A 120 VAC duplex outlet.

### FRAME FINISH OPTIONS



SATIN NICKEL



BRUSHED NICKEL



BRUSHED BLACK




BRUSHED BRONZE



CHROME



POLISHED NICKEL



WHITE



### **GET THIS LOOK 1 |** Uplift<sub>®</sub> 6½" x 16¾" pendant in Anodized Aluminum with night light 2 | Uplift $48" \times 27" \times 6"$ medicine cabinet with electric, night light and mirror defogger **3 |** Uplift 30" x 27" x 6" medicine cabinet with electric, night light and mirror defogger 4 | Cartesian<sub>®</sub> 24" x 7½" x 21" vanity in Satin Bronze with tip-out drawer and night light in 5000 kelvin temperature **5** | Cartesian 24" x 15" x 21" vanity in Satin Bronze with full drawer and night light in 5000 kelvin temperature **6** | Cartesian 12" x 15" x 21" vanity in Satin Bronze with full drawer and night light in 5000 kelvin temperature 7 | Cartesian 30" x 7½" x 21" vanity in Satin Bronze with full drawer in 5000 kelvin temperature **8 |** Cartesian $24" \times 7\frac{1}{2}" \times 21"$ vanity in Satin Bronze with full drawer and night light in 5000 kelvin temperature

### LIGHTING

The right lighting plays a role in every room in your house, but it is particularly vital in your bathroom. Whether you're looking to add more style or functionality to your bathroom space, Robern offers a variety of vertical lighting, sconces, pendants and top-mount lighting to match your needs.

96 VERTICAL

110 SCONCES & PENDANTS

124 TOP MOUNT



# PROFILES...

Wherever you start your day, high-quality task lighting can make all the difference. Profiles lighting offers remarkably accurate color rendering; adjustable color temperature and bright, consistent output that eliminates harsh shadows on the face—so you see your truest reflection, every time.

#### FEATURES & BENEFITS

- Create a coordinated ensemble by pairing with Profiles medicine cabinets, Profiles mirrors and Profiles vanities
- Modular vertical lighting can be ganged with Profiles medicine cabinets and Profiles mirrors
- Choose between warm, relaxing tones (2700K) that replicate indoor lighting and cool, invigorating tones (4000K), which simulate bright daylight, or choose variable lighting that lets you fine-tune your color temperature between warm (2700K) and cool (5600K) light with the use of dimmers
- Remarkably accurate color rendering at 90+ CRI, so you can see your truest reflection with the use of dimmers
- Light direction and output eliminate dark shadows; provide bright, even task lighting and rich, saturated tone in your reflection
- Dimmable LED task lighting to 1% lets you select the ideal brightness for any task, using a standard residential dimmer that works with your home's existing wiring
- ETL-listed for damp locations: UL 1598 CSA Standard C22.2
   No. 250.0

#### INSTALLATION

- Sold as a single unit (not as pairs)
- Fixture adds 3½" or 5" per light to the overall rough-in width
- Can be recessed or surface-mounted with 4"-deep (D4) cabinets (D4 surface-mount kit required) and fully recessed with 6"-deep (D6) cabinets
- Ganging kit required if used to mount with multiple cabinets or mirrors, light comes with ganging hardware on one side

#### **DIMENSIONS & WEIGHT RANGE**

Width	3½", 5"
Height	30", 40"
Depth	45%" surface-mount; %" when recessed
Net Weight	10-15 lb

#### **ACCESSORIES**

- Surface-Mount Kit
- · Ganging Kit-ganging with cabinets
- Ganging Kit-ganging with Profiles Mirrors


#### **FINISH OPTIONS**




# PROFILES...

#### CHOOSE YOUR SIZE

30 INCHES HIGH




40 INCHES HIGH









# PROFILES. & INLINE

#### TUNABLE WHITE

Choose between warm, relaxing tones (2700K, 3000K) that replicate indoor lighting and cool, invigorating tones (4000K), which simulate bright daylight, or choose variable lighting option which features tuning technology that allows you to fine-tune your lighting temperature from 2700K to 5600K for Profiles and 3000K to 4000K for InLine with the use of dimmers.

#### QUALITY OF LIGHT

The right light is achieved by a combination of high lumen output and proper placement in relation to the face and body. Profiles and InLine lighting have been carefully designed to enable you to see yourself in the best light:

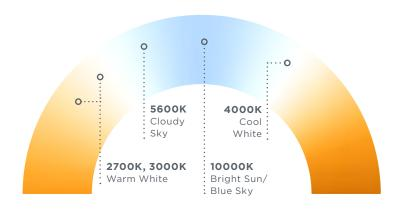
- · Eliminate dark shadows
- · Experience bright, even task lighting
- See rich, saturated tone in your reflection
- Be confident that lighting stays consistent, even for close-up tasks

### COLOR RENDERING INDEX (CRI)

Both Profiles and Inline Lighting offer remarkably accurate color rendering at 90+ CRI, so you can see your truest reflection.

#### LED COLOR TEMPERATURE (KELVIN)

Four options help you set your perfect tone.



Eliminate the harsh shadows caused by ordinary lighting.



Bright, consistent output lets you see yourself in the best light.





#### PERFECT PAIRINGS

Perfect Pairings can happen with Profiles... Lighting, Mirrors and Cabinets. InLine Lighting can work with M Series or PL Series cabinets. Designed to be paired together to create a flush and continuous form, each combination can be configured in multiple ways to best fit your space and needs. Both Profiles Lighting and Inline Lighting are available in 30" and 40" heights.


#### SUGGESTED CONFIGURATIONS

Profiles shown

1




2



3



4



# 4 **GET THIS LOOK** 1 | InLine $3\frac{1}{2}$ " x 40" x $4\frac{5}{6}$ " vertical lighting with variable temperature (3000K-4000K) 2 | M Series Variable temperature (3000K-4000K) 2 | M Series 24" x 40" x 4" medicine cabinet with electric, night light and defogger 3 | Cartesian<sub>®</sub> 24" x 15" x 21" vanity in Tinted Gray Mirror with plumbing drawer 4 | Cartesian 24" x 15" x 21" vanity in Tinted Gray Mirror with full drawer 5 | Cartesian 24" x 7½" x 21" vanity in Tinted Gray Mirror with full drawer 6 | Engineered Stone 73" x 22" quartz vanity top in Lava Black 102 robern.com/inline



A tunable LED task lighting solution, InLine lighting provides a seamless and flush aesthetic that can be ganged with medicine cabinets and mirrors.

#### FFATURES & BENEFITS

- Choose between warm, relaxing tones (3000K) that replicate indoor lighting and cool, invigorating tones (4000K), which simulate bright daylight, or choose variable lighting that lets you fine-tune your color temperature between warm (3000K) and cool (4000K) tones with the use of dimmers
- Remarkably accurate color rendering at 90+ CRI, so you can see your truest reflection with the use of dimmers
- Light direction and output eliminate dark shadows; provide bright, even task lighting and rich, saturated tone in your reflection
- Dimmable LED task lighting to 1% lets you select the ideal brightness for any task, using a standard residential dimmer that works with your home's existing wiring
- Modular vertical lighting can be ganged with M Series and PL Series cabinets
- ETL-listed for damp locations: UL 1598 CSA Standard C22.2 No. 250.0

#### INSTALLATION

- Sold as a single unit (not as pairs)
- Can be recessed or surface-mounted with 4"-deep (D4)
   cabinets (D4 surface-mount kit required) and fully recessed
   with 6"-deep (D6) and 8"-deep (D8) cabinets
- Ganging kit required if used to mount with multiple cabinets, light comes with ganging hardware on one side
- Fixture adds  $3\frac{1}{2}$ " per light to the overall rough-in width
- Operates on 120 volts AC and 0.5 A (3000K/4000K) or 1.0A (variable) per fixture
- Glass lens plane sits flush when paired with an M Series or PL Series cabinet

#### **DIMENSIONS & WEIGHT RANGE**

Width	3½"
Height	30", 40"
Depth	45%" surface-mount; 7%" when recessed
Net Weight	10-11 lb

- Ganging Kit
- Surface-Mount Kit
- Semirecessed Mount Kit



# 1.5 SERIES

With a sleek style and a modular design, 1.5 Series lighting simplifies the styling experience.

#### FEATURES & BENEFITS

- A choice between glass or acrylic lens
- Endcaps are available in Chrome, Brushed Nickel, White or Black
- Dimmable or nondimmable ballast options
- Includes 3000K T8, color-corrected bulb for optimal task lighting
- Works with surface-mount or recessed applications
- Title 24 California energy code-compliant
- UL-listed for damp locations

#### INSTALLATION

- Two lights per kit includes 3,000K T8 color-corrected bulb, dimmable or nondimmable electronic ballast and choice of glass or acrylic shade and endcap finishes
- Dimmable bulbs carry a lifetime bulb-replacement warranty
- Not available as a half kit. Two fixtures required for installation
- Single light is 1½" W. Light kit adds 3" to overall width of installation. Include this in rough-opening calculation
- Recommended dimmer: Lightolier Sunrise Series, model #ZP600-EB or Lutron model #DVFTU-5A3P (four sets of lights can go on one dimmer). Light uses the advanced Mark X ballast
- 40" H = 25 W each bulb: 30" H = 17 W each bulb
- Ganging kit required if used to mount with multiple cabinets
- The master-to-remote cable is included with the fixture, but is sold separately for rough-in

#### **DIMENSIONS & WEIGHT RANGE**

Width	1½"
Height	30", 40"
Net Weight	11 lb

#### **ACCESSORIES**

- Ganging Kit
- Master-to-Remote Cable

#### **FINISH OPTIONS**







CHROME



BLACK



### REFLEXION LIGHTING

Inspired by modern minimalist architectural style, Reflexion lighting provides warm, even illumination for any grooming task and meets energy efficiency standards.

#### FEATURES & BENEFITS

- · Available with polished- or bevel-edge front mirrors, Chrome or Brushed Nickel stanchions
- Efficient 3000K, CRI 85, T5 fluorescent bulbs included
- · Coordinates with M Series and PL Series interior, gasket and door
- Title 24 California energy code-compliant
- ETL-listed for damp locations

#### INSTALLATION

- Not available as a half kit. Two fixtures required for installation
- Works with surface-mount or recessed applications
- Light kits add 7" to overall width of cabinet(s). Include this added width in rough-opening calculation
- Lights project 25%" from the wall when fully recessed
- Line voltage fixture uses one T5 21 W (for 40" H) or 14 W (for 30" H) 3000K fluorescent bulb per fixture (40" H Model BULBT5212, 30" H Model BULBT5142). Bulbs are included, two bulbs per pack. Two lights per kit

#### **DIMENSIONS & WEIGHT RANGE**

Width	31/2"
Height	30", 40"
Depth	25%"
Net Weight	25-28 lb

#### **ACCESSORIES**

· Ganging Kit

#### **FINISH OPTIONS**











BRT lighting seamlessly integrates with your decor and offers optimal task lighting to help you look and feel your best.

#### FEATURES & BENEFITS

- Integrated task lighting
- Energy efficient: low profile T8 warm fluorescent
- Economical: lasts longer than incandescent bulbs
- Modular design to be paired with single or multiple cabinets
- Optional dimmable model available to easily adjust light output to meet the precise illumination level you desire
- Night light option provides a soft, warm glow that allows you to use the space safely at night
- Title 24 California energy code-compliant
- ETL-listed for damp locations

#### INSTALL ATION

- Light kits add 7" to overall width of cabinet(s). Include this added width in rough-opening calculation
- Line voltage fixture uses one T8 25 W (for 40" H) or 17 W (for 30" H) 3000K fluorescent bulb per fixture. Bulbs are included, two bulbs per pack. Two lights per kit
- Not available as a half kit. Two fixtures required for installation
- Ganging kit required if used to mount with multiple cabinets
- BRT Silver lights coordinate with M Series Silver interior, gasket and door

#### **DIMENSIONS & WEIGHT RANGE**

Width	3½"			
Height	30", 40"			
Depth	2½"			
Net Weight	16-18 lb			

#### **ACCESSORIES**

Ganging Kit





Sleek and minimal in style, the Uplift pendant provides warm, efficient lighting for just the right color and tone.

#### FEATURES & BENEFITS

- Available in Anodized Aluminum, Chrome, Brushed Nickel and Polished Nickel
- Night light provides a soft, warm glow that allows you to use the space safely at night
- Title 24 California energy code-compliant
- UL-listed for damp locations

#### INSTALLATION

- Ceiling mounted
- Sold as a single unit, bulb not included



BASE OF PENDANT



NIGHT LIGHT

#### **DIMENSIONS & WEIGHT RANGE**

Width	6½"
Height	163/4"
Net Weight	4 lb









#### **GET THIS LOOK**

1 | Uplift $_{*}$  3" x 22" x 4" sconce in Anodized Aluminum with night light 2 | Main Line $_{**}$  20" x 30" x 4" Bryn Mawr $_{**}$  framed cabinet in Chrome with electric



A sleek and minimalist lighting solution, Uplift sconce provides both task and night light and comes in four metal finishes.

# r

#### FEATURES & BENEFITS

- Night light provides a soft, warm glow that allows you to use the space safely at night
- Sleek and minimalist in style, warm and inviting in use
- Available in Anodized Aluminum, Chrome, Brushed Nickel and Polished Nickel
- Title 24 California energy code-compliant
- UL-listed for damp locations

#### INSTALLATION

- · Sold as a single unit, bulb not included
- Recommended bulb: Robern's 24W, 3000K, 2G11 base (X219-1145) or Philips PL-L24W/830/4D or Sylvania FT24DL/830/ECO



NIGHT LIGHT OFF



NIGHT LIGHT ON

#### **DIMENSIONS & WEIGHT RANGE**

Width	3"
Height	22"
Depth	4"
Net Weight	4 lb



ANODIZED CH ALUMINUM



BRUSHED NICKEL



CHROME



POLISHED NICKEL



# MAIN LINE SCONCE

Designed to be the perfect coordinating lighting solution, Main Line sconces allow you to choose from six metal finish options to deliver a dramatic impact to any part of your home.



#### FEATURES & BENEFITS

- Add style, sophistication and light to your space
- Base fixture available in six metal finishes
- Title 24 California energy code-compliant
- UL-listed for damp locations

#### INSTALLATION

- Sold as a single unit, bulbs not included
- Recommended for grooming tasks: a 2700K, 26 W or 18 W four-pin compact fluorescent bulb

#### **DIMENSIONS & WEIGHT RANGE**

Width	31/8"
Height	101/4"
Depth	33/4"
Net Weight	4 lb







BRUSHED BLACK BRUSHED BRONZE



POLISHED NICKEL





# DECORATIVE GLASS SCONCE

A dramatic and sophisticated lighting solution, the Decorative Glass sconce offers 16 glass options and complements a variety of cabinet, vanity and mirror collections.



#### FEATURES & BENEFITS

- Provides ideal lighting for hallways, bathrooms and bedrooms
- Base fixture available in Chrome and Brushed Nickel; interchangeable glass insert available in 16 decorative options
- Title 24 California energy code-compliant
- UL-listed for damp locations

#### INSTALLATION

- Sold as a single unit, bulbs not included
- Recommended for grooming tasks: a 2700K, 26 W or 18 W four-pin compact fluorescent bulb

#### **DIMENSIONS & WEIGHT RANGE**

Width	31/8"
Height	115%″
Depth	313/16"
Net Weight	7 lb

#### FINISH AND GLASS OPTIONS



SMOOTH-

LEAVED ELM

INDIAN ROSE-

WOOD

CHARCOAL



**GET THIS LOOK**MLLWS 4½" x 9" x 9" sconce in Chrome

## MLLWS sconce

With a smart, square design and a sharp sense of style, MLLWS lighting makes an excellent addition to any bathroom. Select from a single or double sconce to accommodate space constraints.



#### FEATURES & BENEFITS

- Single or double light fixture options
- Available in Chrome and Brushed Nickel
- UL-listed for damp locations

#### INSTALLATION

- Sconce fits beside or above cabinets
- Sold as a single unit, bulbs not included
- 100 W incandescent fixture
- Sconce extends 2¾" from wall
- Sconces can be positioned facing up or down

#### **DIMENSIONS & WEIGHT RANGE**

Width	4½", 12½		
Height	9"		
Depth	9"		
Net Weight	2-6 lb		





ROME BRUSHED NICKEL



**GET THIS LOOK**Foyer 63/6" x 21" x 8" sconce in Polished Nickel

# FOYER

Designed specifically for foyers and hallways, Foyer sconces provide an attractive, functional lighting solution to any room in the home.



#### FEATURES & BENEFITS

- Available in Polished Brass and Polished Nickel
- Features a pleated fabric shade
- UL-listed for damp locations

#### INSTALLATION

- Sold as a single unit, bulbs not included
- 60 W incandescent fixture

#### **DIMENSIONS & WEIGHT RANGE**

Width	63/8"
Height	21"
Depth	8"
Net Weight	3 lb





POLISHED BRASS

POLISHED NICKEL



# FAIRHAVEN.

At home in a quaint seaside cottage or a gracious Southern colonial, Fairhaven sconces portray timeless simplicity and relaxed luxury.



#### FEATURES & BENEFITS

- Providing ideal lighting accents to any decor, this sconce also coordinates with a comfortable New England style
- Available in Chrome and Brushed Nickel
- UL-listed for damp locations

#### INSTALLATION

- Sconces can be positioned facing up or down
- Sold as a single unit, bulbs not included
- 100 W incandescent fixture

#### **DIMENSIONS & WEIGHT RANGE**

Width	5"
Height	9½"
Depth	12"
Net Weight	2 lb





BRUSHED NICKEL



# EYEZON.

Eyezon lights are subtle in appearance yet precise in illumination.

#### FEATURES & BENEFITS

- 3500K top light ensures optimal illumination for grooming
- Complements M Series, PL Series and R<sup>3</sup>® Series cabinets
- Highly efficient 2G11 fluorescent bulb included
- Optional night light helps guide you in the dark
- Can be installed with surface-mounted, recessed or semirecessed cabinets
- Title 24 California energy code-compliant
- ETL-listed for damp locations

#### INSTALLATION

- All top lights are for flat-top cabinets only
- · Night light is controlled by wall switch
- Line voltage fixture uses one 2G11 24 W (for 16") or 36 W (for 20" and 24") 3500K twin-tube fluorescent bulb per fixture. Bulb is included





NIGHT LIGHT OFF

NIGHT LIGHT ON

#### **DIMENSIONS & WEIGHT RANGE**

Width	16", 20", 24"
Height	3"
Depth	23/8"
Net Weight	9 lb

#### **ACCESSORIES**

- Surface-Mount Kit
- Semirecess Kit



**GET THIS LOOK** MTL 20"  $\times$  3"  $\times$  3" top-mount lighting in Silver with four bulbs

## MTL LIGHTING



These top-mount lights work well to accommodate any style preference and practical need.

#### FEATURES & BENEFITS

- Available with Silver, White or Black accents as incandescent configurations
- Compatible with M Series and PL Series cabinets
- Available for 4"-deep surface-mount, 8"-deep semirecessed applications and fully recessed cabinets
- UL-listed for damp locations

#### INSTALLATION

- Lights are for 4"-deep surface-mounted or recessed cabinets only
- All top lights are for flat-top cabinets only
- Lights include side kits for surface-mount installation
- Aluminum housing for lights coordinates with exterior color
- Line voltage fixture for incandescent top lights uses G-16  $\frac{1}{2}$ " candelabra base bulbs, 15 W to 40 W (model #BULBCAN25 or 25F). Bulbs not included

#### **DIMENSIONS & WEIGHT RANGE**

Width	15¼", 19¼", 23¼"
Height	3"
Net Weight	3-4 lb

# EXPERIENCE ENHANCERS,


#### **DEFOGGER**

With the mirror defogger feature, the temperature rises above the dew point to keep condensation from forming a barrier of fog between you and your reflection.



#### **QUALITY OF LIGHT**

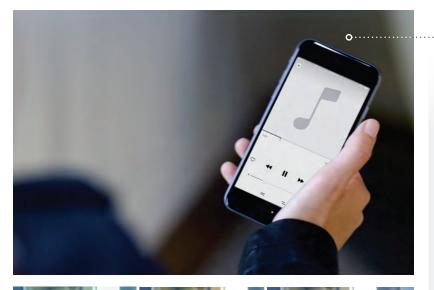
Discover how quality task lighting can transform your routine. The Robern® Lighted Collections offer the best LED lighting output in its class—bright enough for precise tasks, dimmable for a relaxing bath, with precise color rendering and an even, consistent glow.







Experience is at the forefront of everything we produce. Whether it's in our tunable lighting, one-touch mirror control or OM, Audio technology, we believe in pushing the boundaries of design to provide the most exceptional styling experiences possible.



#### **OM AUDIO**

Embedded in the AiO wall mirror and cabinet are invisible speakers, a sound source with high-quality resonance you can feel but can't see. Available with high-fidelity audio enabled with Bluetooth® wireless technology that allows you to connect with your wireless devices.



The Bluetooth word mark and logos are registered trademarks owned by the Bluetooth SIG, Inc. and any use of such marks by Robern is under license. Other trademarks and trade names are those of their respective owners.



#### **TUNING BY ROBERN**

Whether you want to simulate daylight or bring more dimension to your bathroom decor, light-tuning technology allows you to change your lighting temperature from 2700K to 5600K.



#### **LUM**<sup>™</sup> **LIGHTING**

LUM Lighting includes an integrated LED light, engine and dimmer that provide high-efficiency illumination at a bright and beautiful 2700K or 4000K color temperature. The capacitive-touch dimming switch controls the LED from the mirror itself.



# COLORS & FINISHES

#### **GLASS STOCK COLORS**









MIRROR (10)


TINTED GRAY MIRROR (11)

BLACK (20)

WHITE (21)

#### **GLASS CLASSIC COLORS**









BEACH (22)

MATTE WHITE (26)

MATTE GRAY (27)

MATTE BLACK (28)

#### **GLASS SPECIAL ORDER COLORS**








SATIN BRONZE (12)

SATIN WHITE (19)

OCEAN (23)





SMOKE SCREEN (24)

SILVER SCREEN (25)

#### **GLASS DIGITAL PATTERNS**







INDIAN ROSEWOOD (50)

SMOOTH-LEAVED ELM (55) CHARCOAL ASH (56)

#### NOTE:

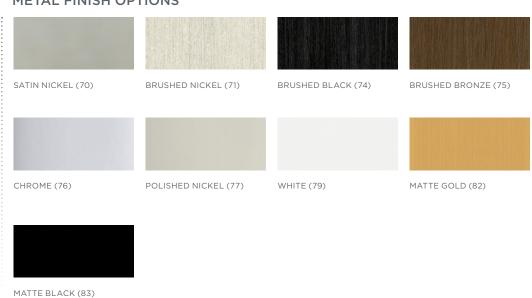
Variation in color may occur.

Glass is available for vanities, cabinets and decorative glass sconces.

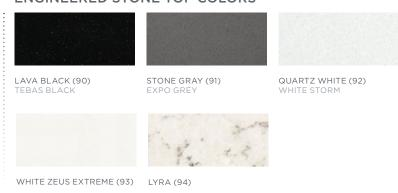
 $\begin{tabular}{ll} \bf Metals \ are \ available \ for \ frames \ (cabinets, \ vanities, \ mirrors \ and \ lighting) \ and \ legs \ (Balletto_* \ vanity). \end{tabular}$ 

Engineered Stone tops and glass tops are available for vanities.

#### **METAL FINISH OPTIONS**



#### **ENGINEERED STONE TOP COLORS**



#### **GLASS TOP COLORS**



#### ROBERN, VANITIES

	PROFILES	CARTESIAN	CURATED CARTESIAN	BALLETTO	V14	ADORN	ADORN II
FEATURES							
Modular	<b>Ø</b>	<b>Ø</b>			<b>Ø</b>	<b>⊘</b>	
Night Light	<b>Ø</b>	<b>Ø</b>	<b>Ø</b>	<b>Ø</b>	<b>Ø</b>	<b>Ø</b>	<b>Ø</b>
Glass Bins	<b>⊘</b>	<b>⊘</b>	<b>Ø</b>	<b>Ø</b>	<b>②</b>	<b>Ø</b>	<b>Ø</b>
Organization Kit	<b>②</b>	<b>⊘</b>	<b>Ø</b>	<b>Ø</b>	<b>②</b>	<b>Ø</b>	<b>Ø</b>
CONFIGURABLE ATTRIE	BUTES						
Tip-Out Drawer	<b>Ø</b>	<b>Ø</b>	<b>Ø</b>	<b>Ø</b>			
Plumbing Drawer			<b>Ø</b>			<b>Ø</b>	<b>Ø</b>
Full Drawer	<b>②</b>	<b>②</b>	<b>⊘</b>		<b>Ø</b>		<b>Ø</b>
Glass Colors	11	13	3	13	16	16	16
Frame Finishes	4	•	•				•
Leg Finishes	•	•••••	•	3		•	•
Slow-Close Drawer	<b>Ø</b>	<b>Ø</b>	<b>Ø</b>	<b>Ø</b>	<b>Ø</b>	<b>Ø</b>	<b>Ø</b>
Push-to-Open Drawer		•••••	•	•••••	<b>Ø</b>	<b>Ø</b>	<b>Ø</b>
Selectable Night Light, 2700K/4000K	<b>©</b>	<b>②</b>	<b>⊘</b>	<b>Ø</b>			
Night Light, 5000K		<b>②</b>	<b>Ø</b>	<b>Ø</b>	<b>②</b>	<b>Ø</b>	<b>Ø</b>
Towel Bar Option						<b>⊘</b>	
Slim Drawer	<b>©</b>	<b>②</b>		<b>Ø</b>			
Single Drawer	<b>Ø</b>	<b>②</b>	<b>②</b>	<b>②</b>	<b>Ø</b>	<b>②</b>	
Two Drawer			<b>⊘</b>				<b>Ø</b>
Three Drawer			<b>Ø</b>				

	PROFILES	CARTESIAN	CURATED CARTESIAN	BALLETTO	V14	ADORN	ADORN II
CERTIFICATIONS							
UL/ETL - Night Light							
ADD-ON ACCESSORIES							
Ganging Kit		<b>Ø</b>			•	<b>Ø</b>	
Side Kits	<b>⊘</b>	<b>⊘</b>			<b>⊘</b>		
Electric Accessory	<b>②</b>	<b>②</b>	<b>②</b>	<b>Ø</b>	<b>Ø</b>	<b>Ø</b>	<b>Ø</b>
Slim-Drawer Inserts	<b>⊘</b>	•	<b>Ø</b>	<b>Ø</b>	<b>Ø</b>	•	•
Glass Bins	•	•	<b>Ø</b>	<b>⊘</b>	<b>Ø</b>	•	•
Hair Styling Organizer	•	•	<b>Ø</b>	<b>Ø</b>	<b>Ø</b>	•	<b>Ø</b>
Glass or Engineered Stone Tops and Porcelain Sink	<b>Ø</b>	•	•	<b>Ø</b>	•	•	<b>②</b>
Alcove Kits							
Accessory Night Light	<b>②</b>	<b>②</b>	<b>②</b>	<b>Ø</b>	<b>②</b>	<b>Ø</b>	<b>Ø</b>
Side Storage Options				<b>Ø</b>			
Side Stop				<b>Ø</b>			
Toilet Paper Holder					<b>Ø</b>	•	
Stacking Kits					<b>Ø</b>		
Leg Kits							

#### ROBERN, MEDICINE CABINETS

	PROFILES	AIO	UPLIFT	M SERIES	PL SERIES	R <sup>3</sup> SERIES	MAIN LINE
FEATURES							
Audio/ <i>Bluetooth</i> ®							
Defogger			<b>Ø</b>	<b>Ø</b>			
Dimmable LED	With Modular Lighting	<b>②</b>		With Modular Lighting	With Modular Lighting		
Electrical Outlet	<b>Ø</b>	<b>Ø</b>	<b>Ø</b>	<b>Ø</b>	<b>②</b>		<b>Ø</b>
Integrated Lighting	•	<b>Ø</b>	•	•	•		
Interior Lighting	•	<b>Ø</b>	<b>Ø</b>	<b>②</b>	• • • • • • • • • • • • • • • • • • • •	• • • • • • • • • • • • • • • • •	
Magnetic	<b>Ø</b>	<b>Ø</b>		<b>Ø</b>	• • • • • • • • • • • • • • • • •		
Modular	<b>Ø</b>	<b>Ø</b>	<b>Ø</b>	<b>Ø</b>	<b>Ø</b>	• • • • • • • • • • • • • • • •	
Night Light	•	<b>Ø</b>	<b>Ø</b>	<b>Ø</b>		• • • • • • • • • • • • • • • • • • • •	•
Slow-Close	•		• • • • • • • • • • • • • • • • • • • •	• • • • • • • • • • • • • • • • • • • •	• • • • • • • • • • • • • • • • • • • •	<b>②</b>	• • • • • • • • • • • • • • • • • • • •
USB Charging	<b>⊘</b>	<b>Ø</b>	• • • • • • • • • • • • • • • • • • • •	<b>Ø</b>	• • • • • • • • • • • • • • • • • • • •		•••••
CONFIGURABLE ATTRI	BUTES						
Polished Edge				•	•	<b>Ø</b>	
Bevel Edge				•	•	<b>Ø</b>	
Non-electric	<b>Ø</b>			•	<b>②</b>	<b>Ø</b>	•
Electric	<b>Ø</b>	<b>Ø</b>	•	•	<b>②</b>		•
2700 Kelvin Temperature		<b>Ø</b>			•		
4000 Kelvin Temperature		<b>②</b>					
Left Hinge	<b>Ø</b>	<b>Ø</b>		•	<b>②</b>		•
Right Hinge	<b>Ø</b>	<b>②</b>		•	<b>②</b>		•
Reversible Hinge (Non-handed)	<b>Ø</b>	• • • • • • • • • • • • • • • • • • • •			<b>②</b>	•	•
Recessed	<b>Ø</b>	<b>Ø</b>	<b>Ø</b>	<b>Ø</b>	<b>Ø</b>	<b>Ø</b>	<b>Ø</b>
Semirecessed	<b>Ø</b>		<b>Ø</b>	<b>Ø</b>	• • • • • • • • • • • • • • • • • • • •		<b>Ø</b>
Surface-Mount	<b>Ø</b>	<b>Ø</b>	<b>Ø</b>	<b>Ø</b>	<b>Ø</b>	<b>Ø</b>	<b>Ø</b>
Black Interior	•		• • • • • • • • • • • • • • • • • • • •	• • • • • • • • • • • • • • • • • • • •	<b>Ø</b>		• • • • • • • • • • • • • • • • • • • •
White Interior	•		• • • • • • • • • • • • • • • • • • • •	• • • • • • • • • • • • • • • • • • • •	<b>Ø</b>	• • • • • • • • • • • • • • • • • • • •	
Silver/Classic Gray Interior	<b>Ø</b>	<b>Ø</b>	<b>Ø</b>	<b>Ø</b>	<b>Ø</b>	<b>Ø</b>	<b>Ø</b>

	PROFILES	AIO	UPLIFT	M SERIES	PL SERIES	R <sup>3</sup> SERIES	MAIN LINE
STYLE							
Single Door	<b>Ø</b>	<b>Ø</b>	<b>Ø</b>	<b>Ø</b>	<b>Ø</b>	<b>Ø</b>	<b>Ø</b>
Two Door		<b>②</b>					
Three Door		• • • • • • • • • • • • • • • • • • • •			<b>Ø</b>		
Flat Top	<b>Ø</b>	<b>②</b>	<b>Ø</b>	<b>Ø</b>	<b>Ø</b>	<b>②</b>	<b>Ø</b>
Arch Top	• • • • • • • • • • • • • • • • • • • •	• • • • • • • • • • • • • • • • • • • •	• • • • • • • • • • • • • • • • • • • •	<b>Ø</b>	<b>Ø</b>		• • • • • • • • • • • • • • • • • • • •
Full Length	• • • • • • • • • • • • • • • • • • •	• • • • • • • • • • • • • • • • • • • •	• • • • • • • • • • • • • • • • • • • •	<b>⊘</b>	• • • • • • • • • • • • • • • • • • • •	• • • • • • • • • • • • • • • • • • • •	• • • • • • • • • • • • • • • • • • • •
CERTIFICATIONS							
UL/ETL	<b>Ø</b>	<b>Ø</b>	•	<b>Ø</b>	<b>Ø</b>		<b>Ø</b>
ADD-ON ACCESSORIES							
Glass Bins			<b>Ø</b>	<b>Ø</b>	<b>Ø</b>	<b>Ø</b>	
Handle Kits							
Handle		<b>②</b>		<b>Ø</b>	<b>②</b>		
Push-to-Open Mechanism	•	<b>②</b>		•	<b>Ø</b>		•
Magnification Mirrors							
Entice		<b>Ø</b>		<b>Ø</b>		• • • • • • • • • • • • • • • • • • • •	
Compact		<b>Ø</b>		<b>Ø</b>			
Pull-Out		•	•	<b>Ø</b>	•		<b>Ø</b>
Swing-Out	<b>Ø</b>	<b>②</b>		<b>Ø</b>	<b>②</b>		<b>Ø</b>
Organizational Access	ories						
Razor/Phone Holder	•	<b>Ø</b>		•			
3" Tray	<b>Ø</b>	•		•			
5" Tray	•	<b>②</b>		•			
Organizer Shelves		• • • • • • • • • • • • • • • • • • • •	<b>Ø</b>			• • • • • • • • • • • • • • • •	
TV Mount Kit			<b>②</b>	•		• • • • • • • • • • • • • • • • • • • •	
Safety Lock Box	<b>Ø</b>	<b>Ø</b>		<b>Ø</b>	<b>②</b>		<b>Ø</b>
Ganging Kit	<b>Ø</b>	<b>Ø</b>	•	<b>Ø</b>	<b>②</b>	•	•
Stacking Kit	<b>Ø</b>		• • • • • • • • • • • • • • • • • • • •	<b>Ø</b>	<b>Ø</b>		• • • • • • • • • • • • • • • • • • • •
Side Kits	<b>Ø</b>	<b>⊘</b>	<b>Ø</b>	<b>Ø</b>	<b>⊘</b>	<b>Ø</b>	<b>Ø</b>
Top & Bottom Kits	<b>Ø</b>	<b>Ø</b>	<b>Ø</b>		<b>Ø</b>		<b>Ø</b>

#### ROBERN, MIRRORS

	AIO	VITALITY	PROFILES	MAIN LINE	M SERIES
FEATURES					
Audio/ <i>Bluetooth</i> ®	<b>Ø</b>				
Defogger		<b>②</b>			
Dimmable LED	<b>Ø</b>	<b>Ø</b>	With Modular Lighting		With Modular Lighting
Integrated Lighting	<b>Ø</b>	<b>Ø</b>			
Modular			<b>②</b>		
Night Light	<b>Ø</b>				
USB Charging	<b>Ø</b>				
French Cleat Mounting	<b>Ø</b>	•	<b>⊘</b>		
CONFIGURABLE ATTRIBU	TES				
Polished Edge	<b>②</b>	<b>②</b>			<b>Ø</b>
Bevel Edge					•
Non-electric			•		<b>Ø</b>
Electric	<b>Ø</b>	<b>Ø</b>			
2700 Kelvin Temperature	<b>②</b>	•			
4000 Kelvin Temperature	<b>Ø</b>	•			
STYLE					
Rectangle	<b>Ø</b>		<b>②</b>	<b>Ø</b>	<b>Ø</b>
Circle		<b>Ø</b>			
Framed					
Full Length	<b>Ø</b>				
CERTIFICATIONS					
UL/ETL					
ADD-ON ACCESSORIES					
Shelf					<b>Ø</b>
Ganging Kit					



#### ROBERN, LIGHTING

	PROFILES	INLINE	1.5 SERIES	REFLEXION	BRT	UPLIFT	MAIN LINE
EATURES							
mmable	<b>Ø</b>	<b>Ø</b>	<b>Ø</b>		<b>Ø</b>		
odular	<b>Ø</b>	•	<b>Ø</b>	•	<b>Ø</b>		
ght Light	<b>Ø</b>	<b>Ø</b>	<b>Ø</b>		<b>Ø</b>	<b>Ø</b>	
ıning	<b>Ø</b>	<b>②</b>		• • • • • • • • • • • • • • • • • • • •			• • • • • • • • • • • • • • • • • •
ONFIGURABLE ATTRI	BUTES						
olished Edge		<b>Ø</b>		<b>Ø</b>			
evel Edge				•			
arm Color emperature	•	<b>Ø</b>	<b>②</b>	<b>Ø</b>	<b>Ø</b>		
ool Color emperature	•	<b>Ø</b>					
inable Range elvin Temperature	<b>⊘</b>	<b>Ø</b>					
ecessed	<b>②</b>	<b>Ø</b>	<b>Ø</b>	<b>Ø</b>	<b>Ø</b>		
ırface-Mount	<b>②</b>	<b>Ø</b>	<b>Ø</b>	•	•	•	•
old As	Each	Each	Pair	Pair	Pair	Each	Each
ılbs Included	<b>⊘</b>	<b>Ø</b>	<b>Ø</b>	<b>Ø</b>	<b>Ø</b>	•••••	• • • • • • • • • • • • • • • • • • • •
LYE							
D	<b>②</b>	<b>Ø</b>					
uorescent			<b>Ø</b>	•	<b>Ø</b>	<b>Ø</b>	•
candescent							
ertical	<b>Ø</b>	<b>Ø</b>	<b>Ø</b>	<b>Ø</b>	<b>Ø</b>		
conce	• • • • • • • • • • • • • • • • • • • •		• • • • • • • • • • • • • • • • • • • •	• • • • • • • • • • • • • • • • • • • •		<b>Ø</b>	<b>②</b>
endant	• • • • • • • • • • • • • • • • • • • •		• • • • • • • • • • • • • • • • • • • •	• • • • • • • • • • • • • • • • • • • •		<b>Ø</b>	•
pp Mount				• • • • • • • • • • • • • • • • • • • •		•••••	
ERTIFICATIONS							
tle 24			<b>Ø</b>	<b>Ø</b>	<b>Ø</b>	<b>Ø</b>	<b>②</b>
_/ETL	<b>Ø</b>	<b>Ø</b>	<b>Ø</b>	<b>Ø</b>	<b>Ø</b>	<b>Ø</b>	<b>Ø</b>
DD-ON ACCESSORIES				• • • • • • • • • • • • • • • • • • • •			
anging Kit	<b>②</b>	<b>Ø</b>	<b>Ø</b>	<b>Ø</b>	<b>Ø</b>		
de Kits	<b>②</b>	<b>Ø</b>					
aster-to-Remote able	•		<b>Ø</b>	•			

	DECORATIVE GLASS	MLLWS	FOYER	FAIRHAVEN	EYEZON	MTL
FEATURES						
Dimmable						
Modular					<b>②</b>	<b>②</b>
Night Light	•		•••••	•	<b>②</b>	
Tuning	•			• • • • • • • • • • • • • • • • • • • •		
CONFIGURABLE ATTRIE	BUTES					
Polished Edge						
Bevel Edge						
Warm Color Temperature						
Cool Color Temperature						
Tunable Range Kelvin Temperature						
Recessed					<b>Ø</b>	<b>Ø</b>
Surface-Mount	•	<b>②</b>	<b>②</b>	<b>②</b>	<b>②</b>	<b>②</b>
Sold As	Each	Each	Each	Each	Each	Each
Bulbs Included					<b>②</b>	
STLYE						
LED						
Fluorescent	<b>Ø</b>				<b>②</b>	
Incandescent	• • • • • • • • • • • • • • • • • • • •	<b>②</b>	<b>②</b>	<b>Ø</b>		<b>②</b>
Vertical	• • • • • • • • • • • • • • • • • • • •			• • • • • • • • • • • • • • • • • • • •		
Sconce	<b>Ø</b>	<b>Ø</b>	<b>Ø</b>	<b>Ø</b>	• • • • • • • • • • • • • • • • • • • •	• • • • • • • • • • • • • • • • • • • •
Pendant	• • • • • • • • • • • • • • • • • • • •			• • • • • • • • • • • • • • • • • • • •	• • • • • • • • • • • • • • • • • • • •	• • • • • • • • • • • • • • • • • • • •
Top Mount	• • • • • • • • • • • • • • • • • • • •	••••	• • • • • • • • • • • • • • • • • • • •	• • • • • • • • • • • • • • • • • • • •	<b>⊘</b>	<b>⊘</b>
CERTIFICATIONS						
Title 24	<b>Ø</b>				<b>②</b>	
UL/ETL	<b>Ø</b>	<b>Ø</b>	<b>Ø</b>	<b>Ø</b>	<b>Ø</b>	<b>Ø</b>
ADD-ON ACCESSORIES						
Ganging Kit						
Side Kits					<b>②</b>	<b>②</b>
Master-to-Remote Cable						



DISCOVER WHAT ROBERN CAN DO FOR YOU

Visit us at **robern.com** 800-877-2376 customerservice@robern.com