FIRE-RATED COMPACT WASHING MACHINE OUTLET BOX

>> 696R SERIES

SPECIFICATION

Sioux Chief 696R series supply 0xBox[™] shall be used where necessary in residential or commercial plumbing supply/drainage systems. Access box can be secured directly to vertical stud or between studs using galvanized bracket. Arrester variations can be installed with arresters at any angle. Unit shall be available with ¹/₄-turn valves. Metal support bracket shall install into top/bottom tracks of box. Outlet connections shall be generally ³/₄". Outlet connections should generally be provided with a test/tamper-resistant cap. Drain box shall have a ⁵/₈" integral testable nipple on knockout. Every unit shall include a debris cover for protection during rough-in. Valves will be plated. Arrester option handles can be operated together (single throw) or independently.

MATERIALS

Valve body: brass¹ Valve shank: no-lead brass¹/copper/PPSU/CPVC, 304SS grip ring Outlet box/arrester clip: ABS Frame: fire-rated ABS Frame extension[†]: fire-rated ABS Arrester body: stainless steel, C69300 NL brass¹ Bracket: galvanized steel Piston: GFPP with EPDM o-rings Fire-guard: intumescent material ¹696-EX frame extension available separately. Use with 2 layers of drywall for 2-hour specifications

VALVE/ARRESTER WORKING LIMITS

Max working temperature: 200°F Max air/water testing & working pressure: 150 PSIG

DIMENSIONS

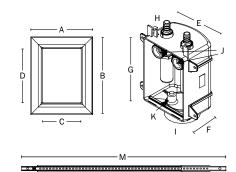
A :	Frame width	53/4"
B:	Frame height	71/4"
C :	Frame opening width	35⁄8"
D:	Frame opening height	51/8"
E:	Rough-in box width	4"
F:	Rough-in box depth	31/2"
G:	Rough-in box height	51/2"
H:	Supply connection	1/2" nominal, 2" 0.C.
I:	Drain connection	2" DWV
J:	Outlet connection	3/4" male hose thread
K :	Test nipple	5⁄8" O.D.
M :	Bracket length	18"

OxBox ONE[™]

ITEM # SUBMITTED
JOB NAME
LOCATION
ENGINEER
CONTRACTOR
PO# TAG



696RG2413WF



CERTIFICATIONS/APPROVALS

Box and valves are IAPMO listed Conforms to IPC Listed by Warnock Hersey to meet: ASTM E-814, CAN/ULC S115 2 hours (F), 31 minutes (T) for 2-hour design 1 hour (F), 31 minutes (T) for 1-hour design ASTM E-119, UL 1479 System design number: SC/WA120, W/N 14409 Valves meet ASME A112.18.1 ASSE 1010 Arresters* NSF-372 compliant¹



Create Item Number

696<u>A</u>24<u>BCF</u>

e.g. 696-RG2413MF: Compact washing machine outlet with MIP/F.SWT valves, 2" drain connection and frame

VALVES A

R = Fire rated**RG** = Fire rated, no lead valves¹

ARRESTER B

03 = No arrester **13** = With arrester*

ead valves¹ $\mathbf{M} = \frac{1}{2}$ " MIP/F.SWT $\mathbf{P} = \frac{1}{2}$ " Male sweat/press/push

 $\mathbf{V} = \frac{1}{2}$ " Viega PureFlow[®] PEX

W = ½" PEX F1960 Grip™

SUPPLY CONNECTION C

 $\mathbf{C} = \frac{1}{2}$ " Male CPVC

X = ½" PEX F1807/F2159 Crimp[™]

Available Separately: 696-EX: Frame extension

¹Material is C69300 dezincification and SCC resistant, and is compliant with NSF-61 Annex G and California No Lead Plumbing Law



FIRE-RATED OXBOX

>> DESIGN SPECIFICATION

1. WALL CONSTRUCTION

- a. Wood or metal stud construction, max 100 in.² of penetrations per 100 ft² of wall.
- b. 16" or 24" on-center stud construction.
- c. Can be installed with a gap between front and back wall assemblies (UL Design # U341) (Figure 2).
- d. Single-layer 5%" gypsum construction with 1-hour fire rating.
- e. Double-layer 5/8" gypsum construction with 2-hour fire rating. Frame extensions can be used.
- f. Boxes cannot be installed back to back.

2. PIPE/BOX SUPPORT

- a. Each outlet box shall be installed in a separate stud bay and attached to the stud (Figure 3 & 4). Fire rating does not apply to installations of two or more boxes in the same stud bay.
- b. Supplied support bar.
- c. Supply lines to be installed using ordinary methods.
- d. Drain line to be supported using ordinary methods.

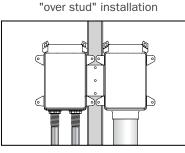
3. PIPE MATERIAL

- a. 2" or larger metallic, PVC, or ABS DWV pipe.
- b. Metallic or plastic water supply pipe.

4. FIRESTOP DEVICE

Sioux Chief fire-rated OxBox uses fire-rated resin. Boxes have $4" \times 4"$ intumescent adhesive pads factory installed on the back of boxes.

NOTE: Gaps up to $\frac{1}{2}$ " around box can be sealed with drywall plaster. Larger gaps require firestop sealant applied to opening spanning entire drywall depth



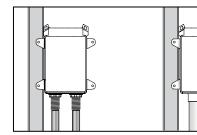


FIGURE 3



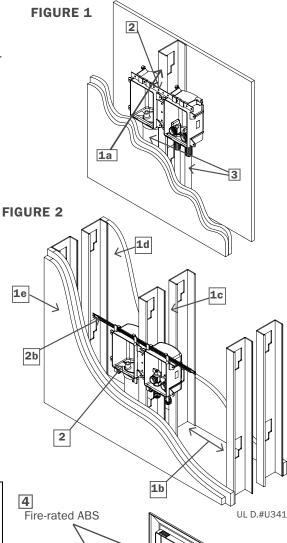
"separate stud bay" installation

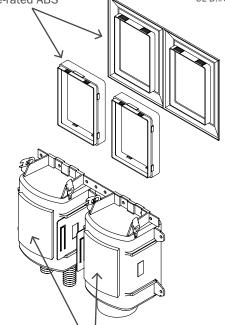
THE FIRE-RATED OXBOX IS CERTIFIED BY INTERTEK/WARNOCK HERSEY TO THE FOLLOWING FIRE RATING STANDARDS:

ASTM E-814 2 hours (F), 1½" hours (T) for 2-hour design 1 hour (F), 31 mins (T) for 1-hour design ASTM E119 CAN/ULC S115 2 hours (F), 1½" hours (T) for 2-hour design

for 2-hour design 1 hour (F), 31 mins (T) for 1-hour design **UL 1479**







Intumescent pads

