



65-1/2" x 36-1/4" freestanding bath **K-8331**

Features

- Freestanding design creates a striking focal point in your bathing area.
- 16" soaking depth.
- Integral lumbar support.
- Slotted overflow allows for deep soaking.
- Center toe-tap drain with KOHLER Lithocast cover.
- Coordinates with other products in the Veil collection.

Material

KOHLER Lithocast® Gloss cast resin.

Installation

Freestanding.

Recommended Products/Accessories

K-23726 Drain treatment K-23732 Tub & shower cleaner



Codes/Standards CSA B45.5/IAPMO Z124

KOHLER® Plastic Baths and Shower Bases Lifetime Limited Warranty

See website for detailed warranty information.

Available Colors/Finishes

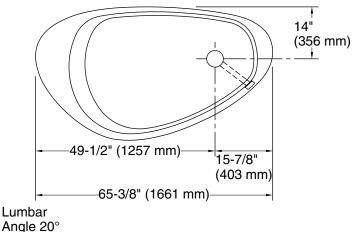
Color tiles intended for reference only.

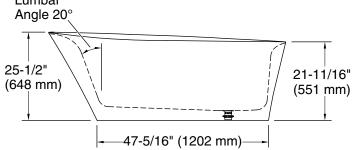
Color Code Description

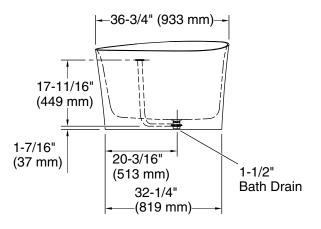
0 White











Technical Information

All product dimensions are nominal.

Installation: Freestanding

Drain location: Center

Basin area, bottom: 46-9/16" x 22-3/8" (1183 mm x 568 mm)
Basin area, top: 64-7/16" x 36-1/4" (1637 mm x 921 mm)

Weight: 270 lbs (122.5 kg)

Minimum floor load: 91.8 lbs/ft² (448.2 kg/m²)

Water depth: 15-7/8" (404 mm) Water capacity: 84.29 gal (319.1 L)

Template: Footprint, 1314992, not required, not

included

Notes

Measure your actual product for rough-in details.

Install this product according to the installation instructions.

The hot water supply should be 70% of the capacity of the bath or greater. Installations will vary.

Allow for 3" (76 mm) diameter of clearance around the drain pipe on finished floor material to prevent drain body interference during installation.

