



MAXWELL® SE ErgoHeight™ 17" High Elongated Toilet

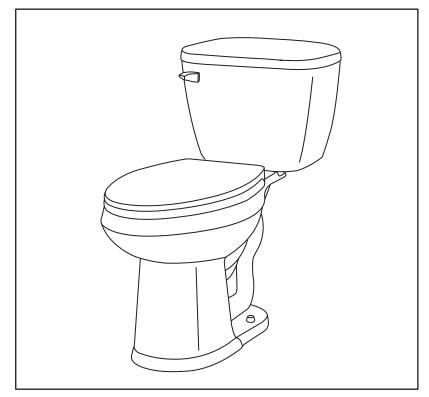
14" Rough-in

Features:

- 1.6 gpf/6 Lpf two-piece toilet
- Elongated ErgoHeight[™] bowl
- Dual-fed siphon jet
- 2" flush valve
- 2" glazed trapway
- Color matched front tank lever
- Available in White
- 2 bolt caps
- ADA Compliant

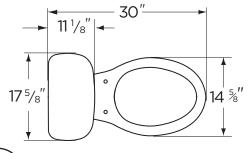
Dimensions:

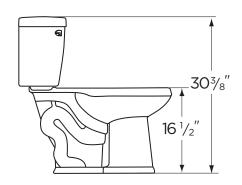
Height30 3/8"
Width17 5/8"
Depth30"
Rough-in14"
Water Surface from Rim6"
Trapway1 3/4"
Water Surface 10 $^{3}/_{8}$ " x 7 $^{3}/_{4}$ "
Water Seal 2 1/4"
Shipping Weight84 lbs



Specifications: *Bowl*—#21-128 Elongated Bowl Seat not included

Tank-#28-174





THIS FIXTURE QUALIFIES
ACCORDING TO ASME TEST
PROCEDURES AS A LOW
CONSUMPTION WATER CLOSET
WITH AN AVERAGE CONSUMPTION
OF 1.6 gpf (6Lpf) OR LESS.



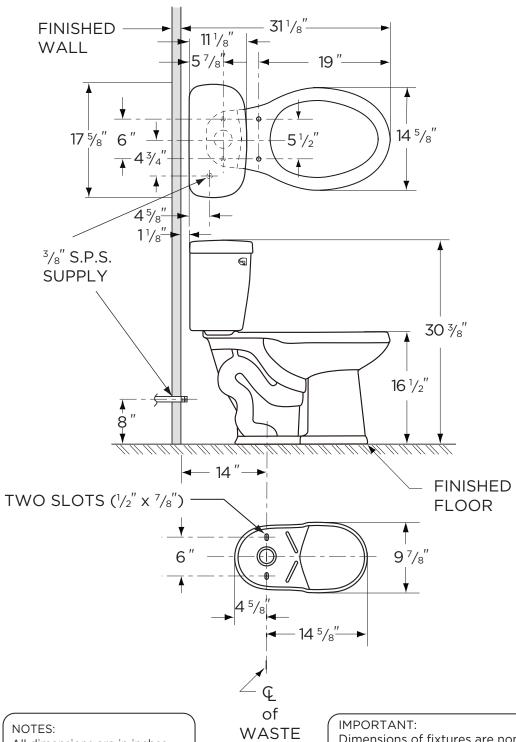


www.gerberonline.com

Job Name	
Date	
Model Specified	
Quantity	
Customer	
Contractor	
Architect/engineer	



SE-21-124 17" High Elongated, 14" Rough-in (Bowl 21-128 with Tank 28-174)



OUTLET



All dimensions are in inches.

Illustrations may not be drawn to scale.

Dimensions of fixtures are nominal and may vary within the range of tolerances established by ASME Standard A 112.19.2.

THIS FIXTURE QUALIFIES ACCORDING TO ASME TEST PROCEDURES AS A LOW CONSUMPTION WATER CLOSET WITH AN AVERAGE CONSUMPTION OF 1.6 gpf (6Lpf) OR LESS.

VITREOUS CHINA TOILET